

# UNITED STATES SECURITIES AND EXCHANGE COMMISSION Washington, D.C. 20549

# **SCHEDULE 14A**

Proxy Statement Pursuant to Section 14(a) of the Securities Exchange Act of 1934

File	d by a Party other than the Registrant []
Che	eck the appropriate box:
[]	Preliminary Proxy Statement
[]	Confidential, for Use of the Commission Only (as permitted by Rule 14a-6(e)(2))
[X]	Definitive Proxy Statement
[]	Definitive Additional Materials
[]	Soliciting Material under §240.14a-12
	Acadia Realty Trust
	(Name of Registrant as Specified in its Charter)
	(Name of Person(s) Filing Proxy Statement, if other than the Registrant)
Pay	ment of Filing Fee (Check all boxes that apply):
[X]	No fee required.
[]	Fee paid previously with preliminary materials.
[]	Fee computed on table in exhibit required by Item 25(b) per Exchange Act Rules 14a-6(i)(1) and 0-11.

Filed by the Registrant [X]



# NOTICE OF ANNUAL MEETING OF SHAREHOLDERS TO BE HELD ON MAY 8, 2025 TO THE COMPANY'S SHAREHOLDERS:

Please take notice that the annual meeting of shareholders (the "Annual Meeting") of Acadia Realty Trust, a Maryland real estate investment trust (the "Company", "Acadia", "we", "us" or "our"), will be held on Thursday, May 8, 2025, at 1:00 p.m., EDT time. This year's Annual Meeting will be a completely virtual meeting of shareholders. You will be able to attend the Annual Meeting, vote and submit your questions during the Annual Meeting via live webcast by visiting www.virtualshareholdermeeting.com/AKR25. Prior to the Annual Meeting, you will be able to authorize a proxy to vote your shares at <a href="www.proxyvote.com">www.proxyvote.com</a>. The Annual Meeting will be held for the purpose of considering and voting upon:

- 1. The election of eight individuals as Trustees, each to hold office until the next annual meeting of shareholders and until their successors are duly elected and qualify;
- 2. The ratification of the appointment of Deloitte & Touche LLP as the independent registered public accounting firm for the Company for the fiscal year ending December 31, 2025;
- 3. The approval, on a non-binding advisory basis, of the compensation of the Company's Named Executive Officers as disclosed in the accompanying Proxy Statement; and
- 4. Such other business as may properly come before the Annual Meeting or any postponement or adjournment thereof.

The Board of Trustees of the Company recommends a vote "FOR" each of the nominees for election as a Trustee and "FOR" each of proposals 2 and 3. You should carefully review the accompanying Proxy Statement which contains additional information on each of the proposals.

The Board of Trustees has fixed the close of business on March 11, 2025 as the record date for the determination of shareholders entitled to notice of, and to vote at, the Annual Meeting and any postponement or adjournment thereof.

By order of the Board of Trustees

0 -

Jason Blacksberg, Secretary March 25, 2025

SHAREHOLDERS, WHETHER OR NOT THEY EXPECT TO ATTEND THE VIRTUAL MEETING, ARE REQUESTED TO AUTHORIZE A PROXY TO VOTE THEIR SHARES ELECTRONICALLY VIA THE INTERNET OR BY COMPLETING AND RETURNING THE PROXY CARD, IF YOU REQUESTED PAPER PROXY MATERIALS. VOTING INSTRUCTIONS ARE PROVIDED IN THE NOTICE OF INTERNET AVAILABILITY OF PROXY MATERIALS, OR, IF YOU REQUESTED PRINTED MATERIALS, THE INSTRUCTIONS ARE PRINTED ON YOUR PROXY CARD AND INCLUDED IN THE ACCOMPANYING PROXY STATEMENT.

ANY PERSON GIVING A PROXY HAS THE POWER TO REVOKE IT AT ANY TIME PRIOR TO THE MEETING, AND SHAREHOLDERS WHO ATTEND THE MEETING MAY WITHDRAW THEIR PROXIES AND VOTE DURING THE MEETING. WE NOTE THAT ATTENDANCE ALONE IS NOT SUFFICIENT TO REVOKE A PREVIOUSLY AUTHORIZED PROXY. IT IS IMPORTANT THAT YOU VOTE YOUR COMMON SHARES. YOUR FAILURE TO PROMPTLY VOTE YOUR SHARES INCREASES THE OPERATING COSTS OF YOUR INVESTMENT.

YOU ARE CORDIALLY INVITED TO ATTEND THE VIRTUAL MEETING VIA LIVE WEBCAST BY VISITING WWW.VIRTUALSHAREHOLDERMEETING.COM/AKR25, BUT YOU SHOULD SUBMIT A PROXY BY INTERNET OR MAIL PRIOR TO THE MEETING, WHETHER OR NOT YOU PLAN TO ATTEND.

# ACADIA REALTY TRUST 411 THEODORE FREMD AVENUE, SUITE 300, RYE, NEW YORK 10580

# PROXY STATEMENT FOR THE ANNUAL MEETING OF SHAREHOLDERS TO BE HELD May 8, 2025

#### **GENERAL INFORMATION**

This Proxy Statement is furnished in connection with the solicitation of proxies by the Board of Trustees (the "Board of Trustees" or the "Board") of Acadia Realty Trust, a Maryland real estate investment trust (the "Company"), for exercise at the annual meeting of shareholders scheduled to be held on Thursday, May 8, 2025, at 1:00 p.m., EDT time, via live webcast at www.virtualshareholdermeeting.com/AKR25, or any postponement or adjournment thereof (the "Annual Meeting"). This Proxy Statement and accompanying form of proxy were first sent to shareholders on or about March 25, 2025.

Important Notice Regarding the Availability of Proxy Materials for the Annual Meeting to be held on May 8, 2025. This Proxy Statement and the Company's 2024 Annual Report to shareholders are available electronically at www.acadiarealty.com/proxy.

The Company will bear the costs of the solicitation of its proxies in connection with the Annual Meeting, including the costs of retaining a third party that will assist the Company in preparing, assembling and mailing proxy materials and the handling and tabulation of proxies received. In addition to solicitation of proxies by mail, the Board of Trustees, officers and employees of the Company may solicit proxies in connection with the Annual Meeting by e-mail, telephone, personal interviews or otherwise. Trustees, officers and employees will not be paid any additional compensation for soliciting proxies. Arrangements have been made with brokerage firms, custodians, nominees and fiduciaries to forward solicitation materials to the beneficial owners of common shares of beneficial interest of the Company (the "Common Shares"), held of record by such persons or firms with their nominees, and in connection therewith, such intermediaries will be reimbursed for their reasonable out-of-pocket expenses in forwarding the materials.

All properly executed and unrevoked proxies in the accompanying form that are received in time for the Annual Meeting will be voted at the Annual Meeting in accordance with the specification thereon. If no specification is made, signed proxies will be voted "FOR" each of the nominees for election as a Trustee, "FOR" each of proposals 2 and 3, in each case as set forth in the Notice of Annual Meeting.

You may revoke your proxy:

- by submitting a later-dated proxy either (i) on the Internet, (ii) by telephone by following the instructions on your proxy or voting card, or (iii) to the address shown on your proxy or voting card;
- electronically during the Annual Meeting at www.virtualshareholdermeeting.com/AKR25 when you enter your 16-Digit Control Number, which is available on your proxy card;
- if you are a holder of record, by (i) delivering by mail to the Company's Corporate Secretary at or prior to the Annual Meeting an instrument revoking your proxy or (ii) delivering a subsequently dated proxy with respect to the same Common Shares to the Company's Corporate Secretary at or prior to the Annual Meeting.

Any written notice revoking a proxy should be delivered at or prior to the Annual Meeting to the attention of the Corporate Secretary, Acadia Realty Trust, 411 Theodore Fremd Avenue, Suite 300, Rye, NY 10580.

The Board of Trustees recommends a vote "FOR" each of the nominees for election as a Trustee, "FOR" each of proposals 2 and 3.

# **OUTSTANDING SHARES AND VOTING RIGHTS**

The Board of Trustees has fixed the close of business on March 11, 2025 as the record date for determination of shareholders entitled to notice of, and to vote at, the Annual Meeting. As of the close of business on March 11, 2025, there were 119,772,926 Common Shares outstanding. Holders of Common Shares are entitled to one vote for each Common Share registered in their names on the record date. The presence, in person or by proxy, of the holders of Common Shares entitled to cast a majority of all the votes entitled to be cast at the Annual Meeting on any matter will constitute a quorum at the Annual Meeting.

The affirmative vote of a majority of the votes cast by holders of Common Shares in person or by proxy at the Annual Meeting at which a quorum is present is required for (i) the election of each Trustee, (ii) the ratification of the appointment of Deloitte & Touche LLP as the independent registered public accounting firm for the year ending December 31, 2025, and (iii) the approval, on a non-binding advisory basis of a resolution approving the compensation of the Company's Named Executive Officers as described in this Proxy Statement. With respect to any of the foregoing, an "affirmative vote of a majority of all the votes cast" means that the number of votes cast "for" such Trustee-nominee or proposal must exceed the number of votes cast "against" such Trustee-nominee or proposal. There is no cumulative voting in the election of Trustees.

With respect to a particular Trustee-nominee or any of proposals 2 and 3, holders of Common Shares may vote for or against such Trustee-nominee or proposal by marking "FOR" or "AGAINST," respectively, on their proxy card. Alternatively, holders of Common Shares may abstain from voting on a particular Trustee-nominee or proposal by marking "ABSTAIN" on their proxy card. Proxies marked "ABSTAIN" (or for which no vote is indicated) are included in determining the presence of a quorum for the Annual Meeting. Except with respect to broker non-votes (see below), properly authorized proxies for which no vote is indicated are treated as votes cast and are voted in accordance with the recommendation of the Board of Trustees as set forth in this Proxy Statement. Accordingly, signed proxies returned without specific voting instructions will be voted "FOR" each of the nominees for election as a Trustee and "FOR" each of proposals 2 through 3. Proxies marked "ABSTAIN," on the other hand, are not treated as votes cast with respect to any Trustee-nominee or on proposals 2 through 3 and thus are not the equivalent of votes for or against a Trustee-nominee or on any of the other proposals, as the case may be, and will not affect the vote with respect to these matters.

A "broker non-vote" occurs when a nominee holding Common Shares for a beneficial owner does not vote on a particular proposal because the nominee does not have discretionary voting power with respect to that proposal and has not received instructions with respect to that proposal from the beneficial owner (despite voting on at least one other proposal for which it does have discretionary authority or for which it has received instructions). Broker non-votes, if any, will not be counted as votes cast and will have no effect on the result of the vote, although they will be considered present for the purpose of determining the presence of a quorum. Of the proposals to be voted upon at the Annual Meeting, the only vote that a nominee may cast without receiving instructions from the beneficial owner is the vote to ratify the appointment of the independent registered public accounting firm of the Company for the year ending December 31, 2025.

# MATTERS TO BE CONSIDERED AND VOTED ON AT OUR 2025 ANNUAL MEETING

Proposal	Board Recommendation	Page
Proposal No. 1: Election of Trustees		
*	FOR each nominee	X
<b>Proposal No. 2:</b> Ratification of Appointment of Independent Registered Public Accounting Firm for the year ending December 31, 2025		
, c	FOR	X
<b>Proposal No. 3:</b> Approval, on Non-Binding Advisory Basis of Named Executive Officer Compensation as described in this Proxy Statement		
officer compensation as described in this Froxy Statement	FOR	X

#### DETAILS REGARDING THE VIRTUAL ANNUAL MEETING

The Annual Meeting will be held online on Thursday, May 8, 2025, at 1:00 p.m., EDT time, via live webcast. Shareholders of record as of the close of business on March 11, 2025 will be able to attend, participate in, and vote at the Annual Meeting online by accessing <a href="https://www.virtualshareholdermeeting.com/AKR25">www.virtualshareholdermeeting.com/AKR25</a> and following the log in instructions below. Even if you plan to attend the Annual Meeting online, we recommend that you authorize a proxy to vote your shares as described herein so that your vote will be counted if you decide not to attend the Annual Meeting.

Access to the Audio Webcast of the Annual Meeting. The live audio webcast of the Annual Meeting will begin promptly at 1:00 p.m., EDT. Online access to the audio webcast will open approximately 30 minutes prior to the start of the Annual Meeting to allow time for our shareholders to log in and test the computer audio system. We encourage our shareholders to access the Annual Meeting prior to the start time.

Log in Instructions. To attend the Annual Meeting, log in at <a href="http://www.virtualshareholdermeeting.com/AKR25">http://www.virtualshareholdermeeting.com/AKR25</a>. Shareholders will need their unique 16-digit control number, which appears on the front of your voting instrument. In the event that you do not have a control number, please contact your broker, bank, or other nominee as soon as possible and no later than May 2, 2025, so that you can be provided with a control number and gain access to the Annual Meeting. If, for any reason, you are unable to locate your control number, you will still be able to join the Annual Meeting as a guest by accessing <a href="www.virtualshareholdermeeting.com/AKR25">www.virtualshareholdermeeting.com/AKR25</a> and following the guest log-in instructions; you will not, however, be able to vote or ask questions.

Submitting Questions at the Annual Meeting. As part of the Annual Meeting, we will hold a live question and answer session, during which we intend to answer appropriate questions of general shareholder interest submitted during the meeting that are pertinent to the Company and the Annual Meeting matters, as time permits. Questions and answers will be grouped by topic and substantially similar questions will be grouped and answered once. Any appropriate questions of general shareholder interest submitted during the Annual Meeting that are pertinent to the Company and Annual Meeting matters and any answers thereto provided by management (including any such questions that were not answered during the Annual Meeting due to time constraints) will be made available in the "Investors – Annual Meeting" section of the Company's website promptly following the Annual Meeting.

**Technical Assistance**. Beginning 30 minutes prior to the start of and during the Annual Meeting, we will have a support team ready to assist shareholders with any technical difficulties they may have accessing or hearing the Annual Meeting. If you encounter any difficulties accessing the virtual Annual Meeting during the check-in or meeting time, call our support team, the contact for which will be posted on <a href="https://www.virtualshareholdermeeting.com/AKR25">www.virtualshareholdermeeting.com/AKR25</a>.

Availability of Live Webcast to Team Members and Other Constituents. The live audio webcast will be available to not only our shareholders but also to our team members and other constituents. Such constituents will be able to attend the virtual Annual Meeting by accessing <a href="www.virtualshareholdermeeting.com/AKR25">www.virtualshareholdermeeting.com/AKR25</a> and following the guest log-in instructions; they will not, however, be able to vote or ask questions.

# PROPOSAL 1 - ELECTION OF TRUSTEES

There are eight nominees for election as Trustees, each to serve for a one-year term, expiring at the 2026 annual meeting of shareholders and until their respective successors are duly elected and qualify. Election of each Trustee requires the affirmative vote of a majority of the votes cast by holders of Common Shares in person or by proxy at the Annual Meeting.

As stated elsewhere herein, the enclosed proxy will be voted "FOR" the election as a Trustee of each nominee whose name is set forth below unless a contrary instruction is given. All of the nominees currently serve as Trustees of the Company. Management believes that all of the nominees are willing and able to serve the Company as Trustees. If any nominee at the time of election is unable or unwilling to serve or is otherwise unavailable for election, and as a consequence thereof, other nominees are designated, the persons named in the enclosed proxy or their substitutes will have the authority to vote or refrain from voting for other nominees in accordance with their discretion.

# **Trustee Independence**

Upon the election of all nominees, the Company will meet and exceed the New York Stock Exchange ("NYSE") requirement for a majority of independent Trustees serving on the Board of Trustees. The Board of Trustees has affirmatively determined that each of Messrs. Denien, McIntyre, Spitz, Wielansky and Zoba, and Mss. Thurber and Woodhouse is independent under the listing standards of the NYSE. In determining this, the Board of Trustees considered, among others, transactions and relationships between each Trustee or any member of his or her immediate family and the Company and its subsidiaries and affiliates. The Board of Trustees has determined that each member of the Audit, Compensation and Nominating and Corporate Governance Committees is independent under the criteria for independence set forth in the listing standards of the NYSE.

#### **Nominees for Election as Trustees**

The table below provides a summary of information about the nominees for election as Trustees. We believe each of our nominees brings a different variety of experience in the listed core competencies and contributes to the collective significant expertise of the Board. This summary is not intended to be an exhaustive list of our nominees' skills, and further information on each nominee's experience, skills and qualifications is set forth in the biographies on pages 6 to 10 below.

		Com	mittee N	<b>Iembe</b> i	rships									
Name	Independent	Audit	Compensation	Nominating and Corporate Governance	Investment/Capital Markets	CEO/President/Founder	REIT/Real Estate	Consumer Retail	Real Estate Development	Investment/Capital Markets	Financial Expertise*	Other Public Company Board / Corporate Governance Oversight	Risk Management	Human Capital Management
Kenneth F. Bernstein	No				•	✓	✓	✓	<b>√</b>	✓			✓	<b>✓</b>
Mark A. Denien*	Yes	•	•				<b>~</b>		<b>✓</b>	<b>√</b>	<b>✓</b>		<b>&gt;</b>	✓
Kenneth A. McIntyre*	Yes	•		•	•	✓	<b>✓</b>	<b>√</b>		✓	✓	✓	<b>~</b>	✓
William T. Spitz	Yes	•	<b>:</b>		<b>:</b>	✓	<b>✓</b>		✓	✓			<b>✓</b>	✓
Lynn C. Thurber*	Yes	•			<b>-</b>	✓	✓	✓		✓	✓	✓	✓	✓
Lee S. Wielansky*	Yes				<b>-</b>	✓	✓	✓	✓	✓	✓	✓	✓	✓
Hope B. Woodhouse*	Yes		<b>.</b>	<b>-</b>		✓	<b>√</b>			✓	✓	✓	✓	✓
C. David Zoba	Yes			<b>:</b>	<b>:</b>	✓	<b>√</b>	✓	✓	✓		✓	✓	✓

# Notes:

<sup>\*</sup> Denotes qualification as an Audit Committee Financial Expert under Securities and Exchange Commission ("SEC") rules in connection with service on an audit committee at the Company or other public company.

# Kenneth F. Bernstein, age 63

Professional Experience: Mr. Bernstein has been Chief Executive Officer ("CEO") of the Company since January of 2001. He has been the President and a Trustee of the Company since August 1998, when the Company acquired substantially all of the assets of RD Capital, Inc. ("RDC") and its affiliates. From 1990 to August 1998, Mr. Bernstein was the Chief Operating Officer of RDC. In such capacity, he was responsible for overseeing the day-to-day operations of RDC, its management companies, and its affiliated partnerships. Prior to joining RDC, Mr. Bernstein was an associate at the New York law firm of Battle Fowler, LLP. Mr. Bernstein sits on the Board of Trustees of the International Council of Shopping Centers and served as its 2017/2018 Chairman. He has previously served as a cochair of the Board of Governors for the National Association of Real Estate Investment Trusts ("Nareit") and is a member of Urban Land Institute ("ULI") and the Real Estate Roundtable. He is also a member of the World President's Organization (YPO-WPO), where he was the founding chairman of the Real Estate Network and currently sits on the Board of Advisors. Mr. Bernstein is a member of the Board of Trustees of Golub Capital. Mr. Bernstein received his Bachelor of Arts Degree from the University of Vermont and his Juris Doctorate from Boston University School of Law.

**Trustee Qualifications:** The Board believes Mr. Bernstein's qualifications as a Trustee include his extensive real estate, management and board experience, highlights of which are listed below:

- service as President and CEO of the Company for the past 22 years;
- extensive network of contacts in the real estate industry and his leadership positions with various industry and business
  associations;
- five years of experience as a real estate attorney;
- eight years of experience as the Chief Operating Officer of a private real estate company; and
- three years of experience as the Chief Operating Officer of a public real estate company.

# Mark Denien, age 58

Professional Experience: Mr. Denien has been a Trustee of the Company since October 2022. Mr. Denien has over 30 years of financial experience in the real estate industry, having served multiple executive roles from 2005 to October 2022 at Duke Realty Corporation ("Duke Realty"), a publicly traded REIT in the S&P 500, prior to its recent merger with Prologis, Inc. ("Prologis") in 2022. Mr. Denien most recently served as Executive Vice President, Chief Financial Officer of Duke Realty, a role he held since 2013. As Chief Financial Officer, Mr. Denien oversaw all financial functions for the company, including capital markets, accounting, taxation, investor relations, treasury, and information technology. Mr. Denien is also a Certified Public Accountant, and prior to joining Duke Realty, he was an audit and advisory partner for KPMG, LLP ("KPMG"), focused on the real estate and construction industries. He began his career with KPMG in 1989. Mr. Denien is currently a member of the Board of Directors of Goodwill Industries of Central and Southern Indiana. He is also an Advisory Board Member of the Indiana University Center for Real Estate Studies and a member of the investment committee for the University's real estate private equity fund. In addition, Mr. Denien is a real estate and finance guest lecturer at Indiana University.

**Trustee Qualifications:** The Board of Trustee believes Mr. Denien's qualifications as a Trustee include his extensive real estate investment, capital markets and accounting experience, highlights of which are listed below:

- experience as CFO of Duke Realty for over 9 years;
- qualification as an "audit committee financial expert" under applicable SEC rules;
- experience as a partner at KPMG, focusing on publicly traded real estate companies;
- service on the investment committee of a real estate private equity fund; and
- over 30 years' experience in the real estate industry

# Kenneth A. McIntyre, age 64

Professional Experience: Mr. McIntyre has been a Trustee of the Company since March 2021. Mr. McIntyre has over 25 years of experience in the commercial real estate industry. He is the CEO of the Real Estate Executive Council ("REEC"), a trade association for minority executives in the commercial real estate industry, and the founder and Managing Principal of PassPort Real Estate, LLC, a New York-based consulting firm focused on commercial real estate, infrastructure and diversity. Mr. McIntyre previously served as the Executive Advisor for the Office of Diversity and Inclusion at the Port Authority of New York and New Jersey, and as the Executive Director for The Real Estate Associates Program, a non-profit that is focused on increasing the diversity of talent in the commercial real estate industry. Mr. McIntyre was a Senior Vice President and Head of Commercial Real Estate at Hudson City Savings Bank from May 2014 to May 2016. Prior to joining Hudson City Savings Bank, Mr. McIntyre was a Managing Director in MetLife's Real Estate Investments Group, where he was also a voting member of the Investment Committee for Commercial Mortgages. Prior to joining MetLife, Mr. McIntyre held senior origination and relationship management roles at KeyBank, GE Capital, UBS and Chase. Mr. McIntyre currently is a member of the Board of Directors of Newmark Group, Inc. (Nasdaq: NMRK), where he serves as Chair of the Environmental, Social and Governance ("ESG") and Audit Committees, and as a member of the Compensation Committee. Mr. McIntyre is also a Member of the Board of Governors for the Real Estate Board of New York and on the Boards of Yorkville Youth Athletic Association and the National Jazz Museum of Harlem. Mr. McIntyre earned a B.S. in Economics with a concentration in Finance from Florida A&M University.

**Trustee Qualifications**: The Board believes Mr. McIntyre's qualifications as a Trustee include his executive, financial management, and board experience, highlights of which are listed below:

- role as CEO of REEC:
- former position as Head of Commercial Real Estate at Hudson City Savings Bank;
- former position as Managing Director in MetLife's Real Estate Investments Group;
- service on numerous boards of directors, including another publicly traded real estate company;
- previous service as Executive Advisor for the Office of Diversity and Inclusion at the Port Authority of New York and New Jersey;
- current service as a member of ESG, Audit, and Compensation Board Committees of Newmark Group, Inc.;
- qualification as an "audit committee financial expert" as the term is defined by the SEC, with respect to service on another public company board of directors; and
- over 25 years of experience in the commercial real estate industry, with experience across commercial asset types, including retail.

# William T. Spitz, age 73

**Professional Experience:** Mr. Spitz has been a Trustee of the Company since August 2007. Mr. Spitz is a principal and past Director of Diversified Trust Company, a private wealth management trust company. He served as Vice Chancellor for Investments and Treasurer of Vanderbilt University, Nashville, Tennessee from 1985 to July 2007. As Vice Chancellor for Investments at Vanderbilt, Mr. Spitz was responsible for managing the University's \$3.5 billion endowment. He was also a member of the Senior Management Group of the University, which is responsible for the day-to-day operations of the institution. During his tenure, the Vanderbilt endowment earned returns in the top 10% of a broad universe of endowments for multiple time frames. While at Vanderbilt, Mr. Spitz conducted asset allocation studies and implemented detailed investment objectives and guidelines, developed a comprehensive risk management plan, invested in approximately two hundred limited partnerships in five illiquid assets classes, selected new custodians for both the endowment fund and the University's charitable remainder trusts and implemented a more aggressive approach to working capital management, which increased returns by 2% per annum. In addition, Mr. Spitz was also on the faculty of Vanderbilt University as Clinical Professor of Management at the Owen Graduate School of Management. He has also held various high-level positions with successful asset management companies and has served on the boards of several companies, including Cambium Global Timber Fund, The Common Fund, MassMutual Financial, and the Bradford Fund. He has also served on multiple advisory committees, including Acadia's Opportunity Fund Advisory Boards, on which he served from 2001 to July 2007. Mr. Spitz is a published author and frequent speaker at industry conferences and seminars.

**Trustee Qualifications**: The Board believes Mr. Spitz's qualifications as a Trustee include his asset management experience as well as real estate development, board, fund, and REIT experience, highlights of which are listed below:

- former role as Vice Chancellor for Investments and Treasurer of Vanderbilt University for over 20 years;
- former responsibilities managing Vanderbilt University's multi-billion dollar endowment fund;
- high-level positions with successful asset management companies;
- service on the boards of directors of several companies;
- service on multiple fund advisory committees, including, previously, the Company's fund advisory boards;
- involvement in numerous real estate development projects;
- former position as director of a private REIT;
- past service on the audit committee of MassMutual; and
- qualification as a chartered financial analyst.

# Lynn C. Thurber, 78

Professional Experience: Ms. Thurber has been a Trustee of the Company since March 2016. Ms. Thurber is past chairman (2007-2017) of LaSalle Investment Management, a global real estate money management firm with over \$55 billion of assets under management, investing in private real estate as well as publicly traded real estate companies on behalf of institutional and individual investors. Prior to becoming chairman of LaSalle Investment Management, Ms. Thurber was CEO of LaSalle Investment Management from March 2000 to December 2006 and co-president from December 1994 to March 2000. Prior to Alex Brown, Kleinwort Benson ("ABKB") Realty Advisors' merger with LaSalle Partners in 1994, Ms. Thurber was CEO of ABKB. Before joining ABKB in 1992, she was a principal at Morgan Stanley & Co. Ms. Thurber is a part-time employee of LaSalle Investment Management, an independent subsidiary of JLL Incorporated (NYSE: JLL) (2018-Present) for the purpose of serving as chairman of the board of JLL Income Property Trust, an SEC registered, non-traded REIT. Ms. Thurber served on the Board of Duke Realty from 2008 until the closing of its acquisition by Prologis in 2022. Ms. Thurber is a trustee and a past global Chairman of ULI-Urban Land Institute, and is a past member of the advisory board and past Chair for ULI's Randall Lewis Center for Sustainability in Real Estate. In addition, Ms. Thurber is currently a member of the Wellesley College Business Leadership Council and a member of the board of the Bitterroot Land Trust. Ms. Thurber was the 2013 recipient of the Landauer White award from the Counselors of Real Estate and the 2015 recipient of the Lifetime Achievement Award from the ULI District Council of Chicago. Ms. Thurber earned an MBA from Harvard Business School and an A.B. from Wellesley College.

**Trustee Qualifications**: The Board believes Ms. Thurber's qualifications as a Trustee include her extensive real estate investment, capital markets and board experiences, highlights of which are listed below:

- experience as CEO, Co-president or Chairman of real estate investment management companies for over 22 years;
- extensive experience investing in and managing real estate properties, including retail shopping centers, neighborhood and community centers and mixed-use properties;
- experience in investing and managing real estate in private fund entities on behalf of institutional investors for 26 years;
- qualification as an "audit committee financial expert" as that term is defined by the SEC;
- current service on one SEC registered non-traded REIT, and past service on another public REIT board and numerous private real estate fund and company boards;
- service on audit, finance, nominating and compensation committees of real estate company boards; and
- over 40 years' experience in the real estate industry.

# Lee S. Wielansky, age 73

**Professional Experience:** Mr. Wielansky has been a Trustee of the Company since May 2000 and the Lead Trustee since 2004. Mr. Wielansky has been Chairman and CEO of Midland Development Group, Inc., which focuses on the development of retail properties in the Midwestern and Southeastern United States, since May 2003. From November 2000 to March 2003, Mr. Wielansky served as CEO and President of JDN Development Company, Inc. and a director of JDN Realty Corporation through its merger with Developers Diversified Realty Corporation in 2003. He was also a founding partner and CEO of Midland Development Group, Inc. from 1983 through 1998 when the company sold its assets to Regency Centers Corporation (NASDAQ: REG). Mr. Wielansky is a member of the Board of Brookdale Senior Living (NYSE: BKD) and a member of the National Association of Corporate Directors.

**Trustee Qualifications**: The Board believes Mr. Wielansky's qualifications as a Trustee include his real estate development, public company board, fund, asset management and CEO experience, highlights of which are listed below:

- over 38 years of real estate development experience;
- his role in developing over 150 shopping centers;
- his service as Chairman and CEO of Midland Development Group, Inc., which focuses on the development of retail properties in the Mid-western and Southeastern United States, since May 2003;
- service on the boards of directors of four public companies, including one other current public company directorship;
- service on compensation and audit committees;
- current service as the Lead Trustee of the Company, a position he has held since 2004;
- qualification as an "audit committee financial expert" as that term is defined by the SEC, with respect to service on another public company board of directors;
- responsibility for the asset management of 100 properties, accounting for over 11 million square feet;
- former position as CEO of JDN Development Company; and
- former position as Senior Vice President and Director of Regency Centers.

# Hope B. Woodhouse, age 68

Professional Experience: Ms. Woodhouse has been a Trustee of the Company since January 2023. Ms. Woodhouse served as Chief Operating Officer ("COO") and as a member of the management committee of Bridgewater Associates, Inc., a global SEC Registered Investment Advisor from 2005 to 2009. As COO she was responsible for Accounting, Operations, Compliance, Counterparty Relations, Finance, Human Resources and Facilities. Between 2003 and 2005, Ms. Woodhouse was President and COO of Auspex Group, L.P., a global macro hedge fund. She was COO and a member of the management committee of Soros Fund Management LLC, a global investment company from 2000 to 2003. Prior to that, she was Treasurer of the Funds at Tiger Management L.L.C. from 1998 to 2000 and before that she was a Managing Director for Fixed Income at Salomon Brothers Inc. from 1983 to 1998. Ms. Woodhouse presently serves as an independent director on the Boards of Two Harbors Investment Corp. (NYSE: TWO), where she has served since 2012 and is chair of the Audit Committee and a member of the Risk Oversight Committee, and Granite Point Mortgage Trust Inc. (NYSE: GPMT), where she has served since 2017 and is chair of the Compensation Committee and a member of the Nominating and Corporate Governance and Audit Committees. She joined the Board of Monro, Inc. (Nasdag: MNRO) in 2023 and serves on the Compensation and Audit Committees. Ms. Woodhouse previously served as a director of Piper Jaffray Companies (NYSE: PIPR), Seoul Securities Co. Ltd., Soros Funds Limited, The Bond Market Association and as a member of the investment committee at Phillips Academy, Andover, Massachusetts. Ms. Woodhouse also serves on the board of Children's Services Advisory Committee of Indian River County and is a trustee of the Tiger Foundation. Ms. Woodhouse received an A.B. degree in Economics from Georgetown University and an M.B.A. from Harvard Business School.

**Trustee Qualifications:** The Board believes Ms. Woodhouse's qualifications as a Trustee include her extensive capital markets and investment experience across a wide range of products and markets as well as her board experiences, highlights of which are listed below:

- over 25 years in executive management roles at top-ranked, global alternative asset management firms and broker dealers;
- current and prior service on the board of directors of publicly traded REITs and broker-dealers where she has served on the Audit, Compensation, Nominating and Governance and Risk Committees. She has chaired both Compensation and Risk committees;
- experience in managing non-investment functions of large financial institutions such as: global financing, securities operations, compliance, finance and accounting, risk, technology, human resources and facilities; and
- qualification as an "audit committee financial expert" as the term is defined by the SEC, with respect to service on another public company board of directors.

# C. David Zoba, age 73

**Professional Experience:** Mr. Zoba has been a Trustee of the Company since August 2015. Mr. Zoba retired on January 31, 2016 from his position as Senior Real Estate Strategy advisor for Gap Inc. (NYSE: GPS) that he held since 2015, after having served, since 2009, as Senior Vice President of Global Real Estate and Store Development for Gap Inc., the \$15 billion retailer operating as Gap, Banana Republic, Old Navy, Athleta, and Outlet Brands. Immediately prior to joining Gap, Inc., Mr. Zoba was Principal and COO for +Steiner Associates, one of the country's most respected mixed-use retail developers.

Mr. Zoba was Chairman of Jones Lang LaSalle Incorporated's ("JLL") Global Retail Leasing Board from 2015-2022, and now serves as Senior Advisor to JLL. Mr. Zoba is also a past Trustee of the International Council of Shopping Centers and is a consultant to QC Terme (U.S.) Corp., an Italian based spa and wellness company on their expansion in North America. Mr. Zoba also serves on the Board of Café Rio, Inc. and on the Board of White Water Express Car Wash, LLC. Both Café Rio, Inc. and White Water Express Car Wash LLC are portfolio companies of Freeman Spogli & Co., a private equity firm, where he serves as an Industry Executive. From November 2004 through April 2006, Mr. Zoba served as President and COO of Premier Properties, a real estate development company. From 2001 through late 2004, Mr. Zoba worked for Galyan's Trading Company, Inc., where, as Executive Vice President, he helped create and launch a specialty sporting goods retailer that later became part of Dick's Sporting Goods. In the mid-1990s, Mr. Zoba was with The Limited and served as Chief Transaction Attorney, and then expanded his responsibilities significantly to other areas during his seven years there. Mr. Zoba earned his undergraduate degree from Harvard University and attended the London School of Economics for graduate studies. Mr. Zoba has a Juris Doctorate from Case Western Reserve University Law School.

**Trustee Qualifications**: The Board believes Mr. Zoba's qualifications as a Trustee include his extensive retail, real estate and board experiences, highlights of which are listed below:

- management of real estate transactions and professionals for Gap Inc.'s 3,300 retail stores operating in 10 countries;
- experience as a chief transaction attorney;
- experience in growing retail brands in both North America and globally;
- service on the boards of directors of several companies; and
- experience in supporting the strategy and growth of the retail leasing business for global real estate services and consulting businesses.

# Vote Required; Recommendation

The election to the Board of Trustees of each of the eight nominees will require the affirmative vote of a majority of the votes cast by the holders of Common Shares in person or by proxy at the Annual Meeting.

The Board of Trustees unanimously recommends that the shareholders vote "FOR" the election of each of the eight nominees to the Board of Trustees.

Unless otherwise indicated by a shareholder on a proxy and except with respect to broker non-votes, shares will be voted "FOR" the election of each nominee.

Because the election of nominees to the Board of Trustees is a non-routine matter under the listing standards of the NYSE, brokerage firms, banks and other nominees who hold Common Shares on behalf of clients in "street name" are not permitted to vote such Common Shares if the client does not provide instructions.

For additional information regarding voting requirements, see "Outstanding Shares and Voting Rights" above.

# PROPOSAL 2 - RATIFICATION OF INDEPENDENT REGISTERED PUBLIC ACCOUNTING FIRM

The Audit Committee of the Board of Trustees has appointed Deloitte & Touche LLP as the Company's independent registered public accounting firm for the fiscal year ending December 31, 2025 and has directed that the appointment of the independent registered public accounting firm be submitted for ratification by the shareholders at the Annual Meeting.

Shareholder ratification of the appointment of Deloitte and Touche LLP as the Company's independent registered public accounting firm is not required by the Company's Declaration of Trust, Bylaws or otherwise. However, the Audit Committee is submitting the appointment of Deloitte & Touche LLP to the shareholders for ratification as a matter of what it considers to be good corporate practice. Notwithstanding the ratification of, or failure to, ratify the appointment, the Audit Committee of the Board of Trustees in its discretion may direct the appointment of a different independent accounting firm at any time during the year if the Audit Committee determines that such a change would be in the best interests of the Company.

Representatives of Deloitte & Touche LLP, the Company's auditors for the fiscal year ended December 31, 2024, are expected to be present at the Annual Meeting and will have the opportunity to make a statement if such representatives desire to do so and will be available to respond to appropriate questions.

# **Vote Required; Recommendation**

The affirmative vote of a majority of the votes cast by holders of Common Shares in person or by proxy at the Annual Meeting is required to ratify the appointment of Deloitte & Touche LLP as the independent registered public accounting firm for the fiscal year ending December 31, 2025.

The Board of Trustees unanimously recommends that the shareholders vote "FOR" the ratification of Deloitte & Touche LLP as our independent registered public accounting firm for the fiscal year ending December 31, 2025.

Unless otherwise indicated by a shareholder on a proxy, shares will be voted "FOR" such ratification. Because the ratification of Deloitte & Touche LLP as our independent registered public accounting firm is a routine matter under the listing standards of the NYSE, brokerage firms, banks, and other nominees who hold Common Shares on behalf of clients in "street name" may vote such Common Shares in their discretion if the client does not provide instructions.

For additional information regarding voting requirements, see "Outstanding Shares and Voting Rights" above.

# PROPOSAL 3 – NON-BINDING ADVISORY APPROVAL OF THE COMPANY'S EXECUTIVE COMPENSATION

As required under the Dodd-Frank Wall Street Reform and Consumer Protection Act of 2010 (the "Dodd-Frank Act"), the Company is seeking a non-binding, advisory shareholder vote approving the compensation of Named Executive Officers as disclosed in this Proxy Statement in accordance with SEC rules and as discussed in the Company's "Compensation Discussion and Analysis," the compensation tables and any related material. This vote is not intended to address any specific item of compensation, but rather the overall compensation of the Company's Named Executive Officers and the compensation-related policies and practices described in this Proxy Statement.

The Board and management have thoughtfully designed the Company's executive compensation philosophy, policies and programs tailored with the understanding of the Company's business and the strategic mission of the Company.

The Compensation Committee's executive compensation objectives are as follows:

- 1. Motivating the Company's Named Executive Officers to create maximum shareholder value;
- 2. Providing incentives to the Company's Named Executive Officers that reward dedication, hard work and success;
- 3. Providing a compensation program that ensures "pay for performance;"
- 4. Aligning the interests of the Company's Named Executive Officers and shareholders as closely as possible;
- 5. Aligning the interests of the Company's Named Executive Officers and the Company's external fund investors as closely as possible;
- 6. Creating the right mix of long-term incentives to motivate and to retain the Company's Named Executive Officers; and
- 7. Creating an incentive compensation program that can go beyond the Company's Named Executive Officers and be utilized throughout the organization.

# Vote Required; Recommendation

The affirmative vote of a majority of the votes cast by holders of Common Shares in person or by proxy at the Annual Meeting is required to approve the non-binding advisory resolution approving the Company's executive compensation program for Named Executive Officers as set forth in this Proxy Statement. Because the shareholder vote is advisory, the results will not be binding. However, the Compensation Committee and the Board will take the outcome of the vote expressed by the shareholders into consideration for future executive compensation arrangements.

The Board of Trustees unanimously recommends that the shareholders vote "FOR" the approval, on a non-binding advisory basis, of the Company's compensation program for Named Executive Officers as set forth in this Proxy Statement.

Unless otherwise indicated by a shareholder on a proxy and except with respect to broker non-votes, shares will be voted "FOR" the approval of the executive compensation.

Because this proposal is a non-routine matter under the rules of the NYSE, brokerage firms, banks and other nominees who hold Common Shares on behalf of clients in "street name" are not permitted to vote such Common Shares if the client does not provide instructions.

For additional information regarding voting requirements, see "Outstanding Shares and Voting Rights" above.

# **BOARD OF TRUSTEES**

# **Trustee Meetings and Attendance**

During 2024, the Board of Trustees held two telephonic meetings and four in person meetings, the Audit Committee held five telephonic meetings, the Compensation Committee held two telephonic meetings and one in person meeting, the Nominating and Corporate Governance Committee held two telephonic meetings and two in person meetings, and the Investment/Capital Markets Committee held numerous telephonic discussions to discuss potential transactions. The Board of Trustees believes consistent attendance with a minimum of missed meetings is important in carrying out the responsibilities of being a Trustee. In 2024, each incumbent Trustee attended at least 75% of (i) the total number of meetings of the Board held during the period for which he or she was a Trustee, and (ii) the total number of meetings of all committees of the Board on which the Trustee served during the periods that he or she served.

The Company does not have a formal policy requiring Trustees to be present at the Annual Meeting, although the Company does encourage their attendance. All of the Trustees virtually attended the 2024 Annual Meeting of Shareholders.

# **Board Leadership Structure**

The Board's Lead Trustee and the CEO generally provide leadership of the Board. The Company does not have a chairperson of the Board. Mr. Wielansky, an independent Trustee who serves as a member of the Investment/Capital Markets Committee, has been selected by the Board to serve as the Lead Trustee. The duties of the Lead Trustee include, without limitation, the following:

- to chair and facilitate discussions among the independent Trustees;
- to facilitate communication between the independent Trustees, the CEO and management;
- to facilitate proper flow of information to the Board by reviewing the adequacy and timing of materials in support of management's proposals;
- to assist in the planning and preparation of meetings of the independent Trustees and meetings of the Board, including the preparation of the agendas for such meetings;
- to ensure that members of the Board are contributing to Board discussions as needed;
- to discuss committee structure, including assignments of members and committee chairpersons, with the Nominating and Corporate Governance Committee, as needed;
- to be available to participate in any and all committee meetings, as needed;
- to act, individually or in addition to other Trustees, as the spokesperson of the independent Trustees in matters dealing with external groups: shareholders, creditors, consumer groups, local communities, federal, state and local governments and the press, as appropriate; and
- to carry out other duties as requested by the CEO and Board as a whole, depending on need and circumstances.

The Lead Trustee has final say on the agenda for all Board meetings.

The CEO presides over the regular meetings of the Board of Trustees, calling each meeting to order and leading the Trustees through the agenda items. The Lead Trustee presides over all meetings of non-management Trustees held in executive session. "Non-management" Trustees are all those who are not Company officers and include Trustees, if any, who are not "independent" by virtue of the existence of a material relationship with the Company (although all of the current non-management trustees are also independent). An executive session is held in conjunction with each regularly scheduled Board meeting and other executive sessions may be called by the Lead Trustee in his own discretion or at the request of the Board. The Lead Trustee's responsibilities are more fully described in the Company's Corporate Governance Guidelines, which are available on the Company's website at www.acadiarealty.com in the "Investors - Corporate Governance" section. Please note that the information on, or accessible through, the Company's website is not incorporated by reference in this Proxy Statement.

Because the CEO is the Trustee most familiar with the Company's business and industry and best equipped to effectively identify strategic priorities and lead the discussion regarding the execution of the Company's strategy, he usually leads discussion at Board meetings. Independent Trustees and management have different perspectives and roles in strategy development. The Company's independent Trustees bring experience, oversight and expertise from outside the Company, while the CEO brings company-specific experience and expertise. The Board believes that its leadership structure is appropriate because it results in an appropriate balance between independent leadership through the use of a Lead Trustee and strategic considerations, which result from the CEO leading the discussions on most Board topics.

#### **Committees of the Board of Trustees**

The Board of Trustees has standing Audit, Compensation, Nominating and Corporate Governance and Investment/Capital Markets Committees. Each committee has the authority to obtain advice and assistance from outside legal, accounting or other advisors as deemed appropriate to perform its duties and responsibilities.

The functions of each committee, are detailed in its respective committee charter, which may be found, in addition to the Company's Corporate Governance Guidelines, Code of Business Conduct and Ethics and Whistleblower Policy, on the Company's website at www.acadiarealty.com in the "Investors - Corporate Governance" section. Please note that the information on, or available through, the Company's website is not incorporated by reference in this Proxy Statement. Copies of these materials are also available to shareholders upon written request to the Company's Corporate Secretary, Acadia Realty Trust 411 Theodore Fremd Avenue, Suite 300, Rye, New York 10580.

#### Audit Committee

The Audit Committee has authority to engage the Company's independent registered public accounting firm and review the scope and results of the audit. The Audit Committee examines the accounting practices and methods of control and the manner of reporting financial results. These reviews and examinations include meetings with independent auditors, staff accountants and representatives of management. The results of the Audit Committee's examinations and the choice of the Company's independent registered public accounting firm are reported to the full Board of Trustees. The Audit Committee includes no officers or employees of the Company or any of its subsidiaries.

The Audit Committee Charter requires that the Audit Committee be comprised of at least three members, each of whom is "independent," as defined by the listing standards of the NYSE and at least one of whom is an "audit committee financial expert," as that term is defined by the SEC.

The members of the Audit Committee as of the end of the last fiscal year were: Mr. Denien, who has served since 2022 (Chair), Ms. Thurber, who has served since 2016, , Mr. Spitz, who has served since 2010, and Mr. McIntyre, who has served since 2023. The Board has determined that each of these members meets the independence requirements for members of audit committees prescribed by the listing standards of the NYSE. The Board has determined that Messrs. Denien and McIntyre and Ms. Thurber are each an "audit committee financial expert," as that term is defined by the SEC. See the biographical information for Ms. Thurber, Mr. Denien, Mr. McIntyre and Mr. Spitz in "PROPOSAL 1 - ELECTION OF TRUSTEES" for their relevant experience.

# Compensation Committee

The Compensation Committee is responsible for administering the Company's incentive plan and recommending to the full Board the compensation of the executive officers of the Company. The Compensation Committee, either as a committee or together with the other independent Trustees (as directed by the Board), is responsible for determining and approving the CEO's compensation level. In addition, the Compensation Committee evaluates the CEO's performance, coordinates and reviews the Company's succession plans related to the CEO and other executive officers and reports the status of such plans to the Board annually.

The Compensation Committee Charter requires that the Compensation Committee be comprised of at least two members, with all committee members being "independent" as defined by the listing standards of the NYSE.

The members of the Compensation Committee as of the end of the last fiscal year were: Messrs. Spitz (Chair) and Denien and Ms. Woodhouse. Mr. Spitz has served as a member since 2007, and Mr, Denien and Ms. Woodhouse have served as members since 2024. The Board of Trustees has determined that each of these members is independent within the meaning of the listing standards of the NYSE. See "Acadia Realty Trust Compensation Committee Report" below.

For information relating to the compensation consultant hired by the Compensation Committee, see "Role of the Independent Compensation Consultant and Use of Peer Group Data" in "Compensation Discussion and Analysis" below.

Compensation Committee Interlocks and Insider Participation

During 2024, none of the Compensation Committee members (i) were officers or employees of the Company or any of its subsidiaries; (ii) were former officers of the Company or any of the Company's subsidiaries or (iii) had any relationship with the Company requiring disclosure under Item 404 of Regulation S-K. In addition, during the last completed fiscal year, none of the executive officers of the Company served as:

- a member of the compensation committee (or other board committee performing equivalent functions or, in the absence of any such committee, the entire board of directors) of another entity, in an instance where one of such entities' executive officers served on the Compensation Committee;
- a director of another entity, in an instance where one of such entities' executive officers served on the Compensation Committee;
   or
- a member of the compensation committee (or other board committee performing equivalent functions or, in the absence of any such committee, the entire board of directors) of another entity, in an instance where one of such entities' executive officers served as a Trustee of the Company.

# Nominating and Corporate Governance Committee

The Nominating and Corporate Governance Committee is responsible for reviewing the qualifications and performance of the Board of Trustees and recommending nominees for Trustees and Board committee membership to the Board. The Nominating and Corporate Governance Committee is also responsible for recommending to the Board changes in the Company's Corporate Governance Guidelines and overseeing the Company's corporate responsibility efforts. The Nominating and Corporate Governance Committee reports to our Board on our related strategy, practices and policies for further discussion and evaluation by the Board, as needed and appropriate. The Nominating and Corporate Governance Committee Charter requires the Nominating and Corporate Governance Committee to be comprised of at least two members, each of whom is "independent" as defined by the listing standards of the NYSE.

The members of the Nominating and Corporate Governance Committee as of the end of the last fiscal year were: Mr. Zoba (Chair), who has served since 2015, Mr. McIntyre, who has served since 2021, and Ms. Woodhouse, who has served since 2023. The Board of Trustees has determined that these members are independent within the meaning of the listing standards of the NYSE.

The Nominating and Corporate Governance Committee will consider all shareholder recommendations for candidates for the Board of Trustees. All shareholder recommendations should be sent to the Company's Corporate Secretary at Acadia Realty Trust, 411 Theodore Fremd Avenue, Suite 300, Rye, New York 10580, and should include all information relating to such person that is required to be disclosed in a proxy statement for the election of Trustees or is otherwise required pursuant to Regulation 14A under the Exchange Act. Shareholders must also include the nominee's written consent to being named in the proxy statement as a nominee and to serving as a Trustee if elected. Furthermore, the shareholder giving the notice and the beneficial owner, if any, on whose behalf the recommendation is made must include their names and addresses as they appear on the Company's books, as well as the class and number of Common Shares of the Company that they beneficially own. The Nominating and Corporate Governance Committee may identify other candidates, if necessary, through recommendations from Trustees, management, employees or outside consultants. The Nominating and

Corporate Governance Committee will review candidates in the same manner regardless of the source of the recommendation. The Committee received no shareholder recommendations for candidates for the Board of Trustees for this Annual Meeting. Under the Company's current Bylaws, if a shareholder wishes to put forward a nominee for Trustee, it must deliver notice of such nominee to the Company's Corporate Secretary not less than 120 days and no more than 150 days prior to the first anniversary date of the proxy statement for the preceding year's annual meeting, provided, however, that in the event that the date of the annual meeting is advanced or delayed by more than 30 days from the anniversary date of the preceding year's annual meeting, notice by the shareholder must be so delivered not earlier than the 150th day prior to such annual meeting and not later than 5:00 p.m., Eastern Time, on the later of the 120th day prior to such annual meeting or the tenth day following the day on which public announcement of the date of such annual meeting is first made. See "Submission of Shareholder Proposals" below.

# Trustee Qualifications and Review of Trustee Nominees

The Nominating and Corporate Governance Committee makes recommendations to the Board of Trustees regarding the size and composition of the Board. The Nominating and Corporate Governance Committee annually reviews the composition of the Board as a whole and recommends, if necessary, measures to be taken so that the Board reflects the appropriate balance of knowledge, experience, skills, expertise and diversity of backgrounds and contains at least the required minimum number of independent Trustees. The Nominating and Corporate Governance Committee is responsible for ensuring that the composition of the Board accurately reflects the needs of the Company to execute its strategic plan and achieve its objectives. In the event the Nominating and Corporate Governance Committee determines that additional expertise is needed on the Board, or if there is a vacancy, the Nominating and Corporate Governance Committee expects to use its network of contacts to compile a list of potential candidates, but may also engage, if it deems appropriate, a professional search firm.

The Company's strategic plan can be summarized in the following broad categories:

- Maintain a strong balance sheet;
- Maintain a strong core portfolio;
- Enhance the Company's external growth platform; and
- Utilize its experienced management team.

In evaluating a Trustee candidate, including existing Trustees being recommended for re-nomination, the Nominating and Corporate Governance Committee considers factors that are in the best interests of the Company, including the knowledge, experience, integrity and judgment of the candidate; the potential contribution of the candidate to the diversity of experience, competencies, and backgrounds, of the Board; the candidate's ability to devote sufficient time and effort to his or her duties as a Trustee; independence and willingness to consider all strategic proposals and oversee the strategic direction of the Company; and any other criteria established by the Board, as well as other core competencies or technical expertise necessary to fill all of the committees of the Board. All nominees are screened for conflicts of interest that would interfere with service on the Board.

The Nominating and Corporate Governance Committee will seek to ensure that each nominee meets the foregoing criteria and also brings a strong and unique background and set of skills to the Board, giving the Board, as a whole, competence and experience in a wide variety of areas:

- General real estate experience;
- Real estate investment experience;
- Asset management experience;
- REIT experience;
- Financial expertise;
- Real estate development experience;
- Retail real estate expertise;
- Public company board service;
- Corporate governance expertise;
- CEO experience;
- Experience in risk management;
- Experience in mergers and acquisitions; and
- Experience in supporting strategy and growth of the retail leasing business.

After completing its evaluation process, the Nominating and Corporate Governance Committee recommends to the Board the nomination of Trustee candidates and the Board then selects the Trustee nominees for shareholders to consider and vote upon at the annual meeting of the shareholders.

# Investment/Capital Markets Committee

The Investment/Capital Markets Committee (the "Investment Committee") has been established for the primary purpose of (i) reviewing and evaluating the investment and capital markets activities of the Company and any other investment-related matters as may be requested by the Board in its discretion, (ii) recommending for the Board's approval from time-to-time investment thresholds for acquisitions, dispositions, financing, and lending transactions (collectively "Investment Transactions") that may be approved by the Company's CEO through authority granted by the Board ("Conforming Delegated Transactions"), (iii) reviewing and approving any Investment Transactions that are not Conforming Delegated Transactions, for which approval authority has been granted to the Committee by the Board, (iv) acting as the pricing committee (which shall be comprised of the Chair of the Committee and the Lead Independent Trustee) for equity offerings, and (v) any other responsibilities and duties as may be determined by the Board from time to time, including those set forth in the charter.

The Investment Committee Charter requires that it be comprised of at least three members, each of whom is "independent" as defined by the listing standards of the NYSE. The Investment Committee Charter also provides that Company's CEO is a member of the Investment Committee by virtue of his executive position. The members of the Investment Committee as of the end of the last fiscal year were: Ms. Thurber (Chair) and Mr. McIntyre, both of whom have served since 2024, Mr. Wielansky, who has served since 2004, Mr. Spitz, who has served since 2007, and Mr. Zoba who has served since 2024. The Board of Trustees has determined that these Trustees (other than the CEO) are "independent" within the meaning of the listing standards of the NYSE.

# CORPORATE GOVERNANCE HIGHLIGHTS

The Company regularly monitors developments in the area of corporate governance and seeks to enhance the Company's corporate governance structure based upon a review of new developments and recommended best practices, taking into account investor feedback. We believe that sound corporate governance strengthens the accountability of our Board and management, and promotes the long-term interests of our shareholders. Our Corporate Governance Guidelines and associated policies mandate an elevated level of excellence from our company, the Board and management. Through transparency, alignment of interests, and removal of potential conflicts of interests, we seek to ensure that our decisions and actions advance the interests of our shareholders, employees, and other stakeholders.

Below are the highlights of our independent Board and leadership practices:

- Independent Board. We seek to maintain a Board primarily comprised of independent Trustees who represent a mix of varied experience, tenure, skills and backgrounds, to ensure a broad range of perspectives is represented. Seven of our eight Trustees standing for election are independent. All members serving on our Audit, Compensation and Nominating and Corporate Governance Committees are independent.
- **Board Refreshment.** We are committed to ongoing Board refreshment. Our Nominating and Corporate Governance Committee regularly reviews (on not less than an annual basis) the composition of the Board as a whole and recommends measures to be taken so that the Board reflects the appropriate balance of knowledge, experience, skills, expertise and diversity of backgrounds to enable the Company to execute its strategic plan and achieve its objectives.
- Annual Election of Trustees. Our Board consists of a single class of Trustees who stand for election at each annual meeting.
- Majority Voting Standard for Trustees with Trustee Resignation Policy. Our Bylaws include a majority voting standard for the election of Trustees in uncontested elections. Any incumbent Trustee who fails to receive the required vote for re-election must offer to resign from our Board of Trustees.
- **Lead Trustee.** Our Lead Trustee ensures strong, independent leadership and oversight of our Board of Trustees by, among other things, presiding at executive sessions of the non-management Trustees.
- **Executive Sessions of our Board.** An executive session of independent Trustees is held at each regularly scheduled Board meeting.

- Opt-out of Board Self-Classification Provisions of Subtitle 8. We have opted out of the classified board provisions of Subtitle 8 of the Maryland General Corporation Law (often referred to as the Maryland Unsolicited Takeovers Act, or MUTA), the effect of which is that the Company is prohibited, without the approval of shareholders, from classifying the Board, and the Company may only opt back into such provisions with the affirmative vote of a majority of votes cast by shareholders.
- **No Poison Pill.** No Shareholder Rights Plan in effect.
- **Board Evaluations.** Our Nominating and Corporate Governance Committee oversees annual evaluations of our Board as a whole, the committees of the Board and each Trustee individually.
- Regular Succession Planning. A high priority is placed on regular and thoughtful succession planning for our senior management.
- Clawback Policy. Our Board has adopted a formal clawback policy that applies to cash and equity incentive compensation.
- Anti-Hedging and Anti-Pledging. Our Trustees, officers and employees are subject to anti-hedging and anti-pledging policies.
- Annual Say-on-Pay. We annually submit "say-on-pay" advisory votes for shareholder consideration and vote.
- **Bylaw Amendments.** Our Bylaws provide that our Board has the power to adopt, alter or repeal any provision of our Bylaws and to make new Bylaws. In addition, shareholders may alter or repeal any provision of the Bylaws and adopt new Bylaws with the approval of a majority of all votes entitled to be cast on the matter.
- No Over-boarding. Our Corporate Governance Guidelines limit Trustee membership on other public company boards subject to discretion of our Board.
- **Shareholder-Requested Meetings.** Our Bylaws permit shareholders to call a special meeting upon the written request of shareholders entitled to cast not less than 40% of all the votes entitled to be cast at such a meeting.
- Whistleblower Policy. Our Board of Trustees has adopted a "whistleblower" policy.
- Shareholder Outreach. Our Board and senior management believe that engaging in shareholder outreach is an essential element of strong corporate governance. We strive for a collaborative approach on issues of importance to investors and continually seek to understand better the views of our investors. Our senior management team engages with our shareholders throughout the year in a variety of forums and discusses, among other things, our business strategy and overall performance, executive compensation program, corporate governance and other corporate responsibility matters.
- Communication with Trustees. You may communicate directly with the Board of Trustees by sending correspondence to the Company's Corporate Secretary at Acadia Realty Trust, 411 Theodore Fremd Avenue, Suite 300, Rye, New York 10580. The sender should indicate in the address whether it is intended for the entire Board, the independent Trustees as a group, or to an individual Trustee. Each communication intended for the Board, the independent Trustees or an individual Trustee received by the Corporate Secretary will be promptly forwarded to the intended recipients in accordance with the sender's instructions.
- **Risk Oversight by Full Board and Committees.** A principal function of our Board is to oversee risk assessment and risk management related to our business. Oversight for specific areas of risk exposure is delegated to our Board committees:

# Financial and Accounting

The Board and the Audit Committee monitor the Company's financial and regulatory risk through regular reviews with management and internal and external auditors and other advisors. In its periodic meetings with the internal auditors and the independent registered public accounting firm, the Audit Committee discusses the scope and plan for the internal audit and the audit conducted by the independent registered accounting firm, and includes management in its review of accounting and financial controls and assessment of business risks.

# Governance and Succession

The Board and the Nominating and Corporate Governance Committee monitor the Company's corporate governance policies and procedures by regular review with management and outside advisors. The Board and the Compensation Committee monitor CEO succession and the Company's compensation policies and related risks by regular reviews with management and the Committee's outside advisors.

# Cybersecurity

Cybersecurity is an integral part of the Board's risk analysis and discussions with management. The following are highlights of the Company's cybersecurity risk management practices:

- The Board is updated at least annually on the Company's cybersecurity risks and risk mitigation strategy by the Vice President of Information Technology, who is responsible for management of the Company's Information Technology program. The Board also receives ad hoc updates, as needed, about material changes to the Company's cybersecurity program and/or the cybersecurity landscape, including briefings on major legislative and regulatory developments, from the Vice President of Information Technology and representatives from Legal and/or Risk Management, as applicable.
- The Vice President of Information Technology regularly evaluates the Company's cybersecurity risk profile and leads the development of strategies to mitigate risks and address cybersecurity issues that may arise, in consultation with members of our senior management and Risk Management teams. Our Vice President of Information Technology has approximately 25 years of experience, and holds certifications in cybersecurity from accredited information technology certification providers. The Company has formal policies and procedures that address cybersecurity incident response and disaster recovery from interference with its critical applications. Any cybersecurity incident that meets certain criteria will be communicated by a dedicated internal team to senior management and the Board in a timely manner.
- Daily operations are monitored by a dedicated information technology team. The Company conducts monitoring of
  its computer networks, and has implemented systems and processes intended to secure its information technology
  systems and prevent unauthorized access to or loss of sensitive data, including through the use of encryption and
  authentication technologies.
- The adequacy of cybersecurity measures is assessed through annual penetration testing of the Company's computer networks by external consultants, and the Company has performed tabletop simulations and drills at both a technical and management level around scenarios involving the loss of critical information and technology systems.
- Cybersecurity user awareness training is mandatory for all new hires and for existing employees on an annual basis to help protect employees and the Company against cybersecurity threats.

#### Compensation

As part of its oversight of the Company's executive compensation program, the Compensation Committee considers the impact of the Company's executive compensation program, and the incentives created by the compensation awards that it administers, on the Company's risk profile. In addition, the Company reviews all of its compensation policies and procedures, including the incentives that they create and factors that may reduce the likelihood of excessive risk taking, to determine whether they present a significant risk to the Company.

• Code of Business Conduct and Ethics. The Board adopted a Code of Business Conduct and Ethics, which governs business decisions made, and actions taken by, our Trustees, officers and employees. A copy of the Code of Business Conduct and Ethics is available on our website at <a href="www.acadiarealty.com">www.acadiarealty.com</a> under the heading "Investors" and subheading "Corporate Governance". Please note that the information on, or available through, the Company's website is not incorporated by reference in this Proxy Statement. We intend to disclose on our website any amendment to, or waiver of, any provision of the Code of Business Conduct and Ethics applicable to our Trustees and executive officers that would otherwise be required to be disclosed under the rules of the SEC or the NYSE.

• Insider Trading Policies and Procedures. The Company has an insider trading policy governing the purchase, sale and other dispositions of the Company's securities that applies to all of the Company's directors, officers, employees and other covered persons. The Company believes that its insider trading policy is reasonably designed to promote compliance with insider trading laws, rules and regulations, and listing standards applicable to the Company. It is also the policy of the Company to comply with all insider trading laws and regulations with regard to the Company's trading in its own securities. Our insider trading policy is filed as Exhibit 19.2 to our Annual Report on Form 10-K for the fiscal year ended December 31, 2024.

# CORPORATE RESPONSIBILITY

We seek to drive financial performance while engaging in environmentally and socially responsible business practices grounded in sound corporate governance and compliance with applicable law. Our approach to corporate responsibility is aligned with the Company's business priorities and long-term objectives.

The Board's Nominating and Corporate Governance ("NCG") Committee oversees and periodically reviews our corporate responsibility practices and policies, with regular updates from management, and reports to the full Board for further discussion and evaluation as needed and appropriate.

Highlights of our corporate responsibility approach are set forth below, and are described in more detail in our annual Corporate Responsibility Report, which can be found on our website at <a href="https://www.acadiarealty.com/corporate-responsibility">https://www.acadiarealty.com/corporate-responsibility</a>. Please note that the information on, or accessible through, the Company's website is not incorporated by reference in this Proxy Statement. We strive to align our reporting to the Global Reporting Initiative (GRI) standards and to the Sustainability Accounting Standards Board (SASB) and the Task Force on Climate-Related Financial Disclosures (TCFD) frameworks.

# **Environmental Sustainability**

We strive to monitor and mitigate climate-related risks to our business. We assess how climate change, natural disasters, and health crises could impact our properties and operations on an ongoing basis. We analyze climate-related physical and transition risks for existing investments, and we consider any identified risks as part of our enterprise risk management, budgeting and capital improvements processes. We also assess such risks as part of the due diligence process for acquisitions. The geographical diversity of our U.S. portfolio mitigates our exposure to single climate-related risks. Understanding climate-related risks in our portfolio enables us to implement mitigation measures, including increased insurance coverage and physical enhancements, such as waterproofing systems, as necessary.

We aim to enhance energy efficiency, renewable energy generation, renewable power procurement, and water conservation, in alignment with long-term financial value creation for the Company. We expect that such energy initiatives will reduce scope 1 and 2 emissions within our portfolio, thereby reducing our portfolio's exposure to, and its contribution to, the negative impacts of climate change.

We seek to reduce energy consumption within the landlord-controlled areas of our properties, which are the common areas (typically parking lots and exterior common areas) and vacant tenant spaces, through a variety of measures, including LED lighting and smart lighting controls upgrades in our parking areas and smart thermostat installations in our vacant tenant spaces. For substantially all of our properties with landlord-controlled parking areas, we have installed energy-efficient LED parking lot lighting and smart lighting controls.

We seek to incorporate the use of electricity sourced from on-site and off-site renewable energy projects, for the landlord-controlled common areas of our properties. We also support renewable energy projects by leasing space at certain of our properties for electric vehicle charging stations and solar panel arrays.

We support water conservation by installing smart irrigation controls in our exterior common areas at substantially all of our properties with landlord-controlled irrigation.

Our standard forms of retail lease include a "green" clause to align tenant and landlord interests in cooperating to promote the sustainability of our properties. We were named a Green Lease Leader Gold for 2022-2024 by the Institute for Market Transformation/the U.S. Dept of Energy's Better Building Alliance for engaging our tenants in making our properties more sustainable.

# **Social Responsibility**

In alignment with the Company's business priorities, we are building a connected and inclusive environment that supports top talent and fosters diverse perspectives. We conduct annual external employee satisfaction surveys and analyze the survey results to identify opportunity areas for enhancing employee satisfaction, engagement and wellness. We were named a Great Place to Work® in 2025 for a sixth consecutive year.

The health and well-being of our tenants and their employees and customers are important to us, and we are committed to maintaining safe and secure shopping centers.

We value the importance of community engagement through the facilitation of events at our properties. We engage in partnerships with local communities and non-profit organizations to host community events and fundraisers throughout our portfolio.

Additionally, we support the UN Guiding Principles on Business and Human Rights and we support the Universal Declaration of Human Rights.

#### MANAGEMENT

#### **Executive Officers**

The executive officers of the Company as of the date of this Proxy Statement are as follows:

			Year First Became	
Name	Age	Office Held	Officer/Trustee	Term Expires
Kenneth F. Bernstein	63	Trustee, CEO and President	1998	2025
John Gottfried	53	Executive Vice President and Chief Financial Officer	2016	-
Joseph Napolitano	60	Senior Vice President and Chief Administrative Officer	1998	-
Jason Blacksberg	49	Executive Vice President, Chief Legal Officer and Corporate Secretary	2014	-
Reginald Livingston	50	Executive Vice President, Chief Investment Officer	2024	-

**Kenneth F. Bernstein** – biographical information with respect to Mr. Bernstein is set forth under "PROPOSAL 1 - ELECTION OF TRUSTEES," above.

**John Gottfried,** age 53, joined the Company in June 2016 as Chief Financial Officer. Mr. Gottfried is responsible for all accounting, financial reporting, budgeting/forecasting, real estate finance, capital market activities, tax and treasury functions. Mr. Gottfried joined the Company after 18 years at PwC, where he was a Partner and most recently served as the assurance leader of PwC's New York City Real Estate practice. He earned a Bachelor of Science degree in Business Administration from the University of Dayton and is a Certified Public Accountant and a member of the American Institute of Certified Public Accountants.

Joseph Napolitano, age 60, has been Senior Vice President and Chief Administrative Officer of the Company since April 2007. He is accountable for managing the Company's property management, human resources, marketing and information technology disciplines. Mr. Napolitano has been with the Company since January 1995, and has 35 years of real estate experience. Mr. Napolitano has a bachelor's degree in Business Administration from Adelphi University, is a Master Human Capital Strategist (MHCS) as certified by the Human Capital Institute, is a Certified Property Manager (CPM) by the Institute of Real Estate Management, and is a Real Property Administrator (RPA) certified by the Building Owners and Managers Institute International. Mr. Napolitano is also a board member for DDI (Developmental Disabilities Institute), a non-profit, multi-site agency serving the special needs of children with Autism and other developmental disabilities.

Jason Blacksberg, age 49, serves as Executive Vice President, Chief Legal Officer and Corporate Secretary. Mr. Blacksberg is accountable for leading and executing the Company's legal strategy and affairs. He also maintains oversight of the Company's corporate responsibility program. Mr. Blacksberg joined the Company in 2014 as Senior Vice President and General Counsel and became Corporate Secretary in 2016. He was promoted to Chief Legal Officer in 2022. Prior to joining the Company, Mr. Blacksberg was Senior Vice President of Investments & Assistant General Counsel at the Trump Organization. Prior to joining Trump, Mr. Blacksberg was an Associate at the law firm of Davis Polk & Wardwell. Mr. Blacksberg began his legal career as a law clerk to Chief Judge Marilyn Huff in the U.S. District Court, Southern District of CA. He received his law degree from Georgetown University Law Center and his bachelor's degree from the University of Pennsylvania.

Reginald Livingston, age 50, serves as Executive Vice President and Chief Investment Officer. Mr. Livingston is accountable for leading and executing the Company's external growth strategy by developing investment strategies and leading the sourcing, underwriting and execution of new investments. Mr. Livingston joined the Company in 2012 and was promoted to Senior Vice President, Co-head of Acquisitions in 2020, to Senior Vice President, Chief Investment Officer in 2023 and to Executive Vice President in 2024. Previously, Mr. Livingston was a Principal at developer Terramark, LLC and a Vice President at UrbanAmerica, a private equity real estate fund. He received a law degree from George Washington School of Law and a bachelor's degree from Georgetown University.

#### COMPENSATION DISCUSSION AND ANALYSIS

The "Compensation Discussion and Analysis" section of this Proxy Statement presents the detailed compensation arrangements for the Company's named executive officers ("NEOs") for fiscal year ended December 31, 2024, including:

# **Named Executive Officers**

Kenneth F. Bernstein	President and Chief Executive Officer (CEO)
John Gottfried	Executive Vice President and Chief Financial Officer ("CFO");
Jason Blacksberg	Executive Vice President, Chief Legal Officer ("CLO") and Corporate Secretary
Reginald Livingston	Executive Vice President, Chief Investment Officer ("CIO")
Joseph Napolitano	Senior Vice President and Chief Administrative Officer ("CAO")

#### **Our Distinctive Business Model**

We are a retail-focused REIT focused on delivering long-term, profitable growth. We accomplish this goal by building a best-in-class, location-driven real estate portfolio with meaningful concentrations of assets in the nation's most dynamic urban and street-retail corridors via our dual operating platform:

# CORE ON-BALANCE SHEET PORTFOLIO

 $\downarrow$ 

Our public capital strategy includes open-air retail assets focused on high-growth markets with differentiated exposure to street retail



~ \$3.5 billion in Assets Under Management

# INVESTMENT MANAGEMENT PLATFORM

 $\downarrow$ 

Our institutional capital strategy gives us the agility to make profitable, opportunistic and value-add investments across the capital stack and high-yielding, redevelopments & special situations



~\$2.5 billion in Assets Under Management

The Company attributes its success to its distinctive business model and to its uncompromising commitment to three core attributes:

- 1. **Stay focused.** The Company executes its strategy by building a best-in-class Core real estate portfolio with meaningful concentrations of assets in the nation's most dynamic corridors, making profitable opportunistic and value-add investments through our Investment Management Platform, maintaining a strong balance sheet, and energizing the Acadia team.
- 2. **Maintain discipline.** The very nature of the Company's business is long-term, with horizons measured in years, not quarters. The Company waits patiently for the right opportunities to present themselves and makes strategic decisions that are driven by its commitment to sustain growth over the long term.
- 3. **Provide value.** The Company believes that the value it consistently creates and delivers is one of the attributes most admired by its varied constituency, consumers who shop in its centers, retailers who lease its properties, loyal shareholders who rely on its expertise, business partners and the talented employees who are the face of Acadia.

# 2024 Performance Highlights

In 2024, we delivered strong performance from all of the key drivers of our business. We delivered strong leasing results, tracking towards the high end of funds from operations ("FFO") and leverage goals, and outperformed our peer set in total shareholder return ("TSR").

# Financial Results

- Same-Property NOI growth: +5.7% (higher end of guidance)
- FFO per share, as adjusted: +6.4% (\$1.16 per share and higher end of guidance)
- 1-Year TSR: +44% (#1 in our peer group in 2024)
- 3-Year TSR: +23% (75th percentile in our peer group from 2022-2024)
- 5.6% increase to quarterly dividend (\$0.19 per share from \$0.18 per share)

# Leasing Activity

- Core Leased Rate: 95.8% (as of December 31, 2024)
- Added \$15.8 million to Core annual base rent through new leasing activity
- For the year ended December 31, 2024, conforming **GAAP** and cash leasing spreads on new leases were 63% and 34%, respectively, primarily driven by new street leases in Manhattan, NY, Chicago, IL and Washington, D.C.

# Investment Activity

- Completed \$140 million of accretive Core acquisitions
- Established our **investment management platform with over \$350 million of acquisitions** including approximately \$275 million through a joint venture with TPG Real Estate to acquire the LINQ Promenade on the Las Vegas Strip
- Sold in excess of \$100 million of assets

# Balance Sheet

- **Reduced Net Debt to EBITDA of 5.5x**\*\* (as compared to 7.1x at year-end 2023)
- Issued \$100 million of inaugural private placement unsecured notes
- Several hundred million dollars of dry powder on hand (approximately \$275M of forward equity)
- No significant Core debt maturities until 2028 and a fully hedged balance sheet

<sup>\*</sup>Refer to pages 50 and 51 of the Company's Form 10-K as filed with the SEC for the fiscal year ended December 31, 2024 for reconciliations of net income to FFO per Share and Same-Property NOI Growth, respectively.

<sup>\*\*</sup>See Annex A for reconciliation of non-GAAP financial measures to the most comparable measure calculated in accordance with GAAP.

# 2024 Compensation Highlights

The Company's success depends on developing, motivating and retaining executives who have the talent and capabilities to lead a company with both REIT/balance sheet investors and institutional capital partners, and the expertise in both traditional core portfolio and opportunistic and value-add investments. Our executive compensation program supports this business model and aligns management's interests with its shareholders and other investors. We believe our compensation program demonstrates a strong pay-for-performance alignment that is consistent with value being created for shareholders:

# Formulaic Annual Incentives

For 2024, we used a formulaic cash bonus that was **based 70% on pre-established corporate financial metrics.** The remainder of the bonus was based on the achievement of other strategic corporate objectives (10%) and individual performance (20%).

# Market-Leading Alignment with Our Stockholders

Our compensation program creates beneficial alignment with our stockholders by delivering the majority of compensation in the form of equity-based awards with long vesting periods that also include holding periods, requiring shares to be held for 5-7 years before they can be fully sold

- All NEOs elected to receive their **2024 annual cash incentive in the form of time-based long-term incentive partnership units ("LTIP Units")**, which include a 5-year vesting period for our CEO (3 years for other NEOs), plus a 2-year post-vest holding period for all NEOs
- Half of our LTI awards are granted in **time-based LTIP Units that vest ratably over a five-year** period based on continued service, which is significantly longer than the average 3-year period used in the REIT industry
- The remaining half of our LTI awards are granted in performance-based LTIP Units that only vest at the end of three years if (i) **relative TSR goals are achieved** (*represents 75% of the award*); **and (ii) same-property NOI goals are achieved** (*represents 25% of the award*). Our CEO's earned awards are subject to an additional two years of vesting after the 3-year performance period. For all NEOs, any earned performance-based LTIP Units are subject to an additional 2-year post-vest holding period.
- All of our CEO's equity awards are subject to an additional 2-year post-vest holding period (and most awards for other NEOs) to further promote retention that is well in excess of industry standards
- We also maintain the long-term incentive alignment program to ensure alignment with our investment
  management platform investors, which is based on the fundamental principle that participants should
  only realize value after a preferred return is achieved

# Commitment to Strong Governance

We are committed to maintaining strong governance features that effectively provide risk oversight of our compensation structure, including:

- Share ownership requirements, including 10x base salary plus bonus for our CEO
- Anti-hedging and anti-pledging policies
- · Long-term vesting requirements on equity awards
- · Post-vesting holding requirements for CEO equity awards (and most awards for other NEOs)
- · Caps on annual cash awards and equity award payouts
- Multiple performance factors tied to our overall business strategy
- Range of payouts (not all-or-nothing)
- · Clawback policy for executive officers

# Shareholder Say-on-Pay Vote

At the 2024 Annual Meeting, the Company's shareholders approved, on a non-binding advisory basis, the Company's executive compensation plan with an affirmative vote of approximately 93.5% of the votes cast on the matter, which the Company believes affirms strong shareholder support of its executive compensation program. The Compensation Committee is committed to reviewing the results of the advisory say-on-pay vote, market practices and governance standards on an annual basis and making changes as appropriate.



# **Compensation Program Objectives**

Our executive compensation program is designed to help the Company achieve the objectives that are reflected in the Compensation Committee's Charter that is available on the Company's website at www.acadiarealty.com in the "Investors - Corporate Governance" section. Please note that the information on, or available through, the Company's website is not incorporated by reference in this Proxy Statement. The Compensation Committee's executive compensation objectives for NEOs are as follows:

- Motivating the Company's NEOs to create maximum shareholder value.
- Providing incentives to the Company's NEOs that reward dedication, hard work and success.
- Providing a compensation program that ensures "pay for performance".
- Aligning the interests of the Company's NEOs and shareholders as closely as possible.
- Aligning the interests of the Company's NEOs and the Company's external fund investors as closely as possible.
- Creating the right mix of long-term incentives to motivate and retain the Company's NEOs.
- Creating an incentive compensation program that can go beyond the Company's NEOs and be utilized throughout the
  organization.

#### **How We Determine Compensation**

The following sections describe the components of the Company's executive compensation program and the process for determining the compensation of the NEOs. The process includes input from the CEO (except with respect to his own compensation), the Compensation Committee and the Board of Trustees and an objective review of the Company's performance, the individual NEOs performance and the performance of the business unit that reports to each individual NEO. For a discussion of compensation for the members of the Board of Trustees, see "Board of Trustees Compensation" below.

# **Compensation Committee**

- Exercises independent discretion with respect to executive compensation matters
- Administers our equity incentive programs, including reviewing and approving equity grants to our NEOs
- Recommends individual targets and actual compensation for the executive officers
- Evaluates performance, determines, and approves compensation levels for the CEO

# **CEO** and Company Management

- CEO provides input on individual performance and results against key business goals
- Provides additional information as requested by the Compensation Committee

# **Compensation Consultant**

- Advises the Compensation Committee on competitive benchmarking on pay levels, practices, and governance trends
- Assists with peer group selection and analysis
- Reviews and advises on recommendations, plan design and establishing incentive plan goals

Role of the Compensation Committee

The Compensation Committee recommends compensation for our NEOs to the full Board and consists of three independent Trustees. The purposes and responsibilities of the Compensation Committee include the following:

- Determine and approve (on its own or together with other independent Trustees, as directed by the Board) the CEO's compensation level, as well as evaluate the CEO's performance;
- Make recommendations to the Board with respect to the compensation of the executive officers other than the CEO; and
- Coordinate and review the Company's succession plans related to the CEO and other executive officers.

Role of Management and the CEO in Setting Executive Compensation

On an annual basis, the Compensation Committee considers market competitiveness, business results, experience and individual performance when evaluating executive compensation. The process includes input from the CEO (except with respect to his own compensation), including recommending for Compensation Committee approval the financial performance goals for annual incentives. Targets are set in order to drive both annual performance and long-term value creation for shareholders. The CEO is subject to the same financial performance goals as other executives, all of which are approved by the Compensation Committee. Upon the recommendation of the Compensation Committee, all final decisions affecting executive compensation are made by the entire Board of Trustees.

Role of the Independent Compensation Consultant

In 2024, the Compensation Committee engaged the services of an outside independent compensation consultant, Ferguson Partners Consulting ("FPC"), to assist it in evaluating the compensation program and determining the appropriate amounts, types and mix of compensation for executive officers in order to achieve the overall objectives as described above. FPC assisted the Compensation Committee in formulating plans for 2025 as well as making decisions with respect to year-end 2024 compensation. The Compensation Committee has the sole authority to retain and terminate the independent compensation consultant and approve fees and other engagement terms. The Compensation Committee has determined FPC is independent from management based upon the consideration of the final rules adopted by the SEC to implement Section 952 of the Dodd-Frank Act.

Use of Peer Group Data

Each year, we review the peer group to determine the appropriateness of each peer company, as well as the peer group in totality. In assessing our peer group, FPC prepared for the Compensation Committee a peer group using the following selection criteria:

- Retail property focus (shopping centers and regional malls); and
- Companies that are approximately no less than one-third (1/3) and no more than 3x the size of the Company in terms of implied market capitalization or total capitalization, and (to a lesser extent) evaluated companies' number of properties and number of employees in evaluating the size and scope of operations.

Based on this assessment, we revised our peer group as follows:

- Peer Group Additions: CBL & Associates Properties, Inc. a regional mall REIT that has stabilized since emerging from bankruptcy in 2021; JBG SMITH Properties a diversified REIT with mixed-use properties that includes street retail, which reflect two companies smaller in terms of size
- Peer Group Removals: RPT Realty (RPT) and Spirit Realty Capital (SRC) acquired in January 2024

Following these adjustments, we approximated the median of the peer group in terms of total capitalization.

For 2024, our executive compensation peer group consisted of the following 12 companies (which peer group the Company carefully selected to include the most similar competitors based on size and asset holdings, so that comparisons of our compensation structure to such peers would be meaningful):

2024 Peer Group							
Agree Realty Corporation (ADC)	Phillips Edison & Co., Inc. (PECO)						
Brixmor Property Group Inc. (BRX)	Retail Opportunity Investments Corp. (ROIC)*						
CBL & Associates Properties, Inc. (CBL)	Curbline Properties Corp. (CURB)						
InvenTrust Properties Corp. (IVT)	Tanger, Inc. (SKT)						
JBG SMITH Properties (JBGS)	The Macerich Company (MAC)						
Kite Realty Group Trust (KRG)	Urban Edge Properties (UE)						

\*Retail Opportunity Investments Corp. was acquired by Blackstone on February 12, 2025

The Compensation Committee, with the help of our independent compensation consultant, reviews the compensation practices of the peer group in order to evaluate market trends and compare the Company's compensation program with its competitors. Based in part on this data and analysis, the Compensation Committee develops a market competitive compensation plan that is intended to maintain the link between corporate performance and shareholder returns. FPC also reviewed the proposed recommendations made to the Compensation Committee by management and provided commentary regarding the reasonableness of such pay programs and pay level adjustments. While the Compensation Committee does not aim to target any particular peer group percentile, it does review market data for the peer group to assess the competitiveness of the pay opportunities.

# **Elements of Compensation**

The Company's primary components of compensation for its executive officers are base salary, annual incentives, and annual long-term incentive compensation. The Company seeks to maintain a competitive total compensation package that aligns the economic interest of the executives with that of shareholders while maintaining sensitivity to multiple factors including the Company's fiscal year budget, annual accounting cost and the impact to share dilution.

# Base Salary

The Compensation Committee reviewed the base salaries of the NEOs and consistent with the Company's philosophy to offer competitive salaries to key executives relative to peers while providing most compensation in the form of variable, at-risk incentives noted the following:

- Base salary is intended to represent the smallest component of compensation for our NEOs and only reflected 15% of our CEO's target annual compensation.
- Our CEO's salary was last adjusted in 2022 to approximate the 25<sup>th</sup> percentile of the peer group; his approved base salary remained flat year-over-year for 2024.
- Other NEOs' base salaries were adjusted by approximately 3.0% each, which was consistent with anticipated salary adjustments across the REIT industry and intended to maintain market competitiveness with the median of our peer group, while also being sensitive to internal equity factors.

The Compensation Committee recommended, and the Board of Trustees approved the increase in NEO base salaries (excluding the CEO) in early 2024, as follows:

Named Executive Officer	2024 Base Salaries (\$)	2023 Base Salaries (\$)	% Change
Ken Bernstein, President & CEO	850,000	850,000	0.0%
John Gottfried, EVP & CFO	509,000	494,000	3.0%
Jason Blacksberg, EVP & CLO	487,000	473,000	3.0%
Reginald Livingston, EVP & CIO	412,000	400,000	3.0%
Joseph Napolitano, SVP & CAO	402,000	390,000	3.1%

#### **Annual Incentives**

Each executive's annual incentive opportunity is based upon threshold, target and maximum percentages of base salary and were set at a level that would provide NEOs with varying total cash compensation contingent on Company and individual performance. For 2024, the Compensation Committee reviewed our NEOs' annual incentive opportunities and based on their review, bonus opportunities for our NEOs other than our CEO were below the median of our peers and accordingly, their opportunities as a percentage of base salary were increased modestly from 75% to 85% of base salary, with commensurate increases to their threshold and maximum opportunities. Our CEO's annual incentive opportunity remained unchanged for 2024.

Named Executive Officer	Threshold	Target	Maximum
Ken Bernstein, President & CEO	105%	175%	315%
John Gottfried, EVP & CFO	51%	85%	153%
Jason Blacksberg, EVP & CLO	51%	85%	153%
Reginald Livingston, EVP & CIO	51%	85%	153%
Joseph Napolitano, SVP & CAO	51%	85%	153%

# 2024 Annual Incentive Measures

In early 2024, the Compensation Committee recommended, and the Board of Trustees (in Mr. Bernstein's case, solely the independent Trustees) approved an annual incentive program that was based on the following goals, with actual results achieved in 2024 shown for each measure:

Performance Criteria	Weighting	Threshold	Target	Maximum	<b>Actual Results</b>
FFO/share (before special items)	22.5%	\$1.11	\$1.14	\$1.17	\$1.16
Core Leasing Activity	20.0%	\$5.0 M	\$6.0 M	\$7.0 M	\$15.8M
Leverage – Net Debt/EBITDA	10.0%	6.75x	6.25x	5.75x	5.50x
Transactional Activity (in \$mm)	17.5%	\$100.0 M	\$300.0 M	\$750.0 M	\$597.3 M
Executing the Strategic Plan					
Maintain a high-quality core portfolio of retail assets	10.0%	1.00	3.00	5.00	4.00
Maintain a disciplined growth strategy that enables opportunistic investing					(see below)
Individual	20.0%	1.00	3.00	5.00	See Below
Total	100%				

#### Executing the Strategic Plan Measure

In early 2024, the Compensation Committee recommended, and the Board of Trustees approved the Company's strategic goals for 2024. The strategic goals are structured to provide our management with the flexibility to assess and best execute the strategic plan given the unpredictable nature of the retail sector. However, the assessment of their success in maintaining the strategic goals is based on measurable achievements and tangible results. The Company's achievement of the 2024 strategic performance goals is outlined below and resulted in an above-target performance rating of 4.00:

2024 Strategic Goal	Related Accomplishments	
Maintain a high-quality core portfolio of retail assets	Delivered same-property NOI growth of 5.7% (high end of guidance)	
	<ul> <li>Added Core annualized base rent ("ABR") of approximately \$16 million through new leasing activity v. \$10 million in 2023</li> </ul>	
	• Ended the year with strong Core Portfolio occupancy with 95.8% leased (gain of 0.8% over 2023)	
Maintain a disciplined growth strategy that enables opportunistic investing	Core Portfolio:	
	• Raised \$740 million in equity and improved net debt to EBITDA to 5.5x (from 7.1x in 2023)	
	Completed \$140 million in accretive acquisitions	
	Fund Portfolio:	
	Established our investment management platform, completing over \$350 million in accretive acquisitions	
	Sold in excess of \$100 million of assets	

# Individual Performance Measures

In early 2024, the Compensation Committee recommended, and the Board of Trustees (in Mr. Bernstein's case, solely the independent Trustees) approved individual performance measures for the 2024 annual incentive program. The individual performance component comprised 20% of the CEO's total cash bonus award. The Compensation Committee concluded that the CEO merited an individual performance ranking of 3.59 based on its assessment of performance against his pre-established individual goals set in early 2024 as follows:

- Ensuring the Company's long-term financial stability by raising new sources of capital, and by preserving & expanding the Company's liquidity position
- Executing our short and long-term external growth initiatives consistent within the confines of prevailing economic forces
- Success in interfacing with Board of Trustees to develop Company strategy to ensure shareholder value is maximized over the long-term
- Stewardship at the top of the organization, and success in interfacing with major institutional investors and JV partners

Although the Compensation Committee approved an above target score for our CEO's individual performance, Mr. Bernstein requested that his 2024 annual incentive payout reflect an individual score at target (or 3.0) to manage bonus expenses for the overall Company.

# 2024 Annual Incentives Payouts

The Board of Trustees approved annual cash incentives payable at or above each NEO's target discussed above as follows:

Named Executive Officer	2024 Threshold Cash Bonus (\$)	2024 Target Cash Bonus (\$)	2024 Maximum Cash Bonus (\$)	2024 Amount Earned (\$)
Ken Bernstein, President & CEO	892,500	1,487,500	2,677,500	2,220,084
John Gottfried, EVP & CFO	259,590	432,650	778,770	665,196
Jason Blacksberg, EVP & CLO	248,370	413,950	745,110	624,855
Reginald Livingston, EVP & CIO	210,120	350,200	630,360	534,578
Joseph Napolitano, SVP & CAO	205,020	341,700	615,060	517,844

# Bonus Exchange Program

Consistent with the Company's long-standing policy adopted by the Board of Trustees and the Company's focus on creating long-term shareholder value, the Company's NEOs have the option of exchanging all or a portion of their cash bonus for restricted share units or LTIP Units. In 2024, the vesting terms for the LTIP Units granted in lieu of the cash bonus was a five-year ratable vesting period for our CEO and a three-year ratable vesting period for other NEOs. All LTIP Units for the CEO and other NEOs are also subject to an additional 2-year post-vest holding period and are granted based on a 20% discounted share price. The Compensation Committee believes that this deferral feature reinforces a long-term focus and promotes the retention of our management team and is appropriate relative to other REITs that utilize similar bonus deferral programs (the median discount used by other REITs is 20% based on an average three-year vesting period).

Furthermore, the 20% discounted value is factored into each NEO's pay opportunity to ensure that the deferral feature would not result in compensation in excess relative to our peers.

Based on the election of each of the NEOs, the 2024 annual incentives were paid as follows:

		<b>Elective LTIP</b>
Named Executive Officer	Cash (\$) (1)	<b>Units</b> (\$) (2)
Ken Bernstein, President & CEO		2,775,105
John Gottfried, EVP & CFO	<u>—</u>	831,495
Jason Blacksberg, EVP & CLO		781,069
Reginald Livingston, EVP, CIO		668,223
Joseph Napolitano, SVP & CAO		647,305

#### Notes:

- (1) Amount reflects the amount elected in cash.
- (2) Amount reflects the cash amount elected in LTIP Units on February 14, 2025, inclusive of the additional value in connection with the 20% discounted share price. The values reported herein are not reflective of the grant date fair value of the awards calculated in accordance with the Statement of Financial Accounting Standards Board Accounting Standards Codification ("ASC") Topic 718, "Compensation Stock Compensation" ("ASC Topic 718"), which is how these awards are reported in the Summary Compensation Table for 2025.

# **Long-Term Incentives**

The Compensation Committee and the Board of Trustees continue to emphasize long-term performance in the form of:

- Time-Based Restricted Share Units or LTIP Units;
- Performance-Based Restricted Share Units or LTIP Units: and
- The Long-Term Investment Alignment Program.

In keeping with the long-term, highly technical and cyclical nature of the Company's business, the Compensation Committee places significant emphasis on a long-term approach to executive compensation while balancing the short-term needs of its executives. The Company's long-term incentives are intended to (i) retain its management team through the inclusion of vesting provisions, (ii) emphasize share ownership, (iii) create direct alignment with shareholder interests, and (iv) motivate management to focus on sustained Company performance.

#### Annual Equity Compensation Awards

Equity compensation is a critical component of our executive compensation program that directly aligns our NEOs' long-term interests with our shareholders and provides additional retention for our executives. Our 2024 annual equity awards were determined based on the following considerations: (i) long-term incentives are designed to provide long-term alignment with our shareholders over a five-year period (or seven years for our CEO, inclusive of the mandatory post-vest holding period) and (ii) half of the value is at-risk based on our total shareholder return performance as well as our same-property NOI growth, both measured over a three-year period (plus an additional two-year holding period). The Compensation Committee determined that the program was achieving our objectives to create direct alignment with shareholder interests and emphasize share ownership with the value of historical equity awards being meaningfully impacted by the Company's share price performance on both an absolute and relative basis.

Accordingly, in February 2025, the Compensation Committee, in consultation with FPC, awarded equity grants for each NEO with 50% of the value granted in the form of time-based Restricted Share Units or LTIP Units and the remaining 50% of the value granted in the form of three-year performance-based Restricted Share Units or LTIP Units.

In determining the value of the 2024 awards (granted in February 2025), the Compensation Committee considered the following key factors:

- The Company's financial and operational performance, including the Company-performance factors set forth above in "2024 Performance Highlights";
- The role and responsibilities of the individual;
- Individual performance; and
- Prevailing market practices based on market data provided by FPC with respect to our executive compensation peer group.

Based on this assessment, the Compensation Committee approved the following amounts (which represent no change from the prior year):

Executive	Approved 2024 LTIP Unit Grant (\$) <sup>(1)</sup>	
Ken Bernstein	3,200,000	
John Gottfried	850,000	
Jason Blacksberg	525,000	
Reginald Livingston	350,000	
Joseph Napolitano	450,000	

#### Notes:

(1) Represents the approved value of 2024 equity awards (granted in early 2025)

The total annual equity compensation awards are comprised of two components as follows:

# Time-Based Long-Term Incentives

The time-based long-term incentives represent 50% of the annual equity award granted to each NEO and were issued in the form of Restricted Share Units or LTIP Units. These shares vest ratably over five years for each of the NEOs.

Restricted LTIP Units are similar to Restricted Share Units but unlike Restricted Share Units, provide for a quarterly partnership distribution in a like amount as paid to holders of common partnership units in Acadia Realty Limited Partnership, the Company's operating partnership. The Restricted LTIP Units are convertible into common partnership units and, ultimately, Common Shares upon vesting.

To promote further retention and emphasis on long-term performance, our CEO's time-based equity awards are also subject to an additional two-year post-vest holding period.

# Performance-Based Long-Term Incentives

The remaining 50% of the annual equity award is granted in performance-based Restricted Share Units or LTIP Units that may be earned based on the Company's attainment of specified relative TSR hurdles or specified same-property NOI growth.

The performance hurdles and levels of opportunity for performance-based LTIP Units granted in 2025 and earned over a cumulative three-year performance period are as follows:

		Threshold	Target	Maximum
Metric <sup>(1)</sup>	Weighting	(50% Payout)	(100% Payout)	(200% Payout)
Relative TSR vs. Nareit Shopping Center Index	50%	25th Percentile	50th Percentile	75 <sup>th</sup> Percentile
Relative TSR vs. Nareit Retail Index	25%	25 <sup>th</sup> Percentile	50 <sup>th</sup> Percentile	75 <sup>th</sup> Percentile
Same-Property NOI Growth	25%	2%	3%	4%

#### Notes:

(1) In the event the performance falls between performance levels (including same-property NOI growth to be disclosed at the end of the performance period), payout will be calculated using a straight-line linear interpolation.

If the Company's performance fails to achieve the aforementioned hurdles at the culmination of the three-year performance period, all performance-based shares will be forfeited.

Our CEO's performance-based equity awards, if earned, will vest 60% at the end of the three-year performance period, with the remaining 40% of shares vesting ratably over the next two years, subject to an additional 2-year post-vest holding period based on the Company's commitment to maintaining market leading alignment for our CEO. For the other NEOs, any earned performance-based shares vesting in full at the end of the three-year performance period, with an additional 2-year post-vest holding period (providing five years of alignment).

# Status of Performance-Based Long-Term Incentives

Below is a snapshot of the status of our recently completed and outstanding performance-based awards as of December 31, 2024, which demonstrates the alignment of our NEOs' compensation with our TSR performance:

Award	<b>Performance Period</b>	Status as of December 31, 2024
2018 Award	1/1/2018 - 12/31/2020	18% of Target Earned
2019 Award	1/1/2019 - 12/31/2021	0% Earned
2020 Award	1/1/2020 - 12/31/2022	0% Earned
2021 Award	1/1/2021 - 12/31/2023	63% of Target Earned
2022 Award	1/1/2022 - 12/31/2024	155% of Target Earned
2023 Award	1/1/2023 - 12/31/2025	In Progress (Tracking Above Target)
2024 Award	1/1/2024 - 12/31/2026	In Progress (Tracking Above Target)

For the 2022 award whose performance period concluded on December 31, 2024, the payout was based on our relative TSR performance at the 60th percentile vs. the Nareit Equity Shopping Center Index (weighted 66.7%) and the 71st percentile vs. the Nareit Equity Retail Index (weighted 33.3%).

# Long-Term Incentive Alignment Program

Beginning in 2009, the Compensation Committee and Board of Trustees approved the Company's Long-Term Incentive Alignment Program (the "Program"), a multi-year performance-based compensation program designed to provide an incentive for high, long-term performance by motivating management to create shareholder value by increasing earnings through the profitable management of investment funds and joint ventures. The Program is designed to accomplish the following:

- Reward management for true, long-term performance and not simply for making investment decisions without consideration of actual value realized;
- Motivate management to deliver superior returns to opportunity fund investors, as well as to the Company through its direct
  investment, strategic investments and successful liquidation of Acadia Strategic Opportunity Fund III LLC ("Fund III"), Acadia
  Strategic Opportunity Fund IV LLC ("Fund IV") and Acadia Strategic Opportunity Fund V LLC ("Fund V", and together with
  Fund III and Fund IV, the "Funds"), thereby increasing shareholder value;
- Provide a retention tool for years to come; and
- Further align the interests of management, shareholders and external investors.

The Program is directly tied to the actual performance of the Funds and is designed as follows: The Company is entitled to a profit participation (the "Promote") of 20% of all cash distributed from the Funds in excess of (i) the return of all invested capital and (ii) the 6% per annum preferred rate of return. Under the Program, after the payment of the preferred return and return of all invested capital, the Company may award up to 25% of its Promote to senior executives, or 5% of each dollar distributed by the Funds after the preferred return has been paid to investors. Each individual's allocation of the 25% of the Promote is subject to time-based, annual vesting over a five-year period from the grant date with 10% in years one and two, 20% in years three and four and 40% in year five for Funds III and IV. For Fund V, each individual's allocation of the Promote is subject to time-based, annual vesting over a five-year period from the grant date with 20% each year.

If the investors of the Funds do not receive a return of all their invested capital and the 6% preferred return, no Promote will be paid to the Company and senior executives will receive no compensation under the Program. There is no interim profit participation on an individual transaction basis and thus a greater emphasis is placed on all investments being carefully selected and managed for the long term. The Program increases the alignment between senior executives and the investors of the Funds. Additionally, it should be noted that the Company is a significant investor in the Funds, with a 25% investment in Fund III, a 23% investment in Fund IV and a 20% investment in Fund V. The long-term success of the Funds benefits the Company, and thus shareholders, through both its capital investment and the Promote. For 2024, no compensation was paid under the Program to any NEO.

Since 2009, the awards listed below, as a percentage of the potential Promote, were made as a result of the recommendation of the Compensation Committee and approval by the Board of Trustees. In the future, the Compensation Committee and the Board of Trustees may or may not recommend or approve awards to executive officers of additional allocations up to the permitted 25%.

Named Executive Officer	Fund III Awards <sup>(1)</sup>	Fund IV Awards <sup>(1)</sup>	Fund V – 2024 Award Percentage	Fund V – Total Percentage <sup>(1)</sup>
Ken Bernstein, President & CEO	10.1600%	8.7500%	1.7500%	12.2500%
John Gottfried, EVP & CFO	%	0.5000%	0.2500%	1.7500%
Jason Blacksberg, EVP & CLO	—%	1.1250%	0.2812%	1.9685%
Reginald Livingston, EVP & CIO	%	%	0.1250%	1.3750%
Joseph Napolitano, SVP & CAO	1.3100%	1.2500%	0.2500%	1.7500%
Total	11.4700(1)%	11.1250(1)%	0.9500%	17.7653%

#### Note:

(1) The total percentage of the Promote allocated may not be directly correlated with the amount of the Fund's invested capital. This provides the Promote recipients with incentive to acquire appropriate assets with the remaining funds in the Fund and to ensure that diligent efforts will be made to achieve stabilization of those assets.

# **Governance and Other Policies Relating to Compensation**

#### Share Ownership Guidelines

In order to further foster the strong ownership culture among the Company's senior executive management team and ensure the continued direct alignment of management and shareholder interests, and consistent with emerging corporate governance trends, the Company has adopted a share ownership policy. The policy contains mandates for NEOs and Trustees to own at all times a certain level of the Company's Common Shares (including Restricted Share Units, LTIP Units, Restricted LTIP Units and OP units) within 5 years of appointment to such position. The share ownership guidelines are as follows:

Title	Multiple	Ownership Requirement Met as of December 31, 2024 (2)
CEO	10 x Base Salary	Yes
All other NEOs	3 x Base Salary	Yes
Non-Employee Trustees	5x total annual cash fees	Yes (1)

## Notes:

- (1) All non-employee Trustees have met the recommended targets with the exception of Ms. Woodhouse who joined the Board during January 2023.
- (2) In determining whether NEOs have met the recommended targets, unearned performance-based awards are excluded from the ownership level calculation.

# Clawback Policy

In the event of an accounting restatement due to material noncompliance with financial reporting requirement under the U.S. federal securities laws (a "Restatement"), the Compensation Committee will review all incentive-based compensation that was paid to our executive officers on the basis of having met or exceeded specific performance targets for the relevant performance periods. If the bonuses or awards paid pursuant to such incentive-based compensation awards (including annual cash incentives, non-qualified share options, restricted shares, or LTIPs) would have been lower than the amounts calculated based on such restated results, the Company will seek to recoup the portion of the excess compensation that was received unless recovery would be impractical and either the third-party costs associated with the recovery would exceed the amount to be recovered or recovery would cause a tax qualified plan to fail to remain tax qualified. The Compensation Recovery Policy has been filed as Exhibit 19.1 to the Company's Annual Report on Form 10-K for the year ended December 31, 2024. At no time during or after the year ended December 31, 2024, was the Company required to prepare an accounting restatement that required recovery of erroneously awarded compensation pursuant to the Compensation

Recovery Policy, nor was there, on December 31, 2024, an outstanding balance of erroneously awarded compensation to be recovered from the application of the policy to a prior restatement.

# Anti-Hedging and Anti-Pledging Policies

In addition, the Company has a corporate governance policy that prohibits Trustees and employees of the Company (including executive officers) from engaging in the following activities with respect to the Company securities: (i) short sales, (ii) purchases or sales of derivative securities of the Company or any derivative securities that provide the economic equivalent, (iii) maintaining a margin account secured by shares of the Company and (iv) pledges as collateral for a loan. All Trustee and executive officers subject to this policy were in compliance as of the date hereof.

# Standard Employment Benefits

The Company provides a variety of health and welfare benefits, including medical, dental, life, disability and accidental death and dismemberment insurance policies that are generally available to all of its full-time employees. The Company also provides a 401(k) savings plan for employees of the Company (the "401(k) Plan"), which provides for Company matching contributions of 50% up to the first 6% of the participant's base salary contributed to the 401(k) Plan. The All Other Compensation column of the Summary Compensation Table summarizes the matching contributions that the Company made to its NEOs for fiscal 2024, 2023 and 2022.

The Company's Employee Share Purchase Plan (the "Share Purchase Plan", and collectively with the Company's Second Amended and Restated 2006 Incentive Plan and, the 2020 Share Incentive Plan "Share Incentive Plans") allows eligible employees of the Company to purchase, through payroll deductions, Common Shares in the Company at a 15% discount to the closing price of the Company's Common Shares on either the first day or the last day of the quarter, whichever is lower. The Share Purchase Plan is designed to retain and motivate employees of the Company and its designated affiliates by encouraging them to acquire ownership in the Company. The Company has reserved 200,000 Common Shares for issuance under the Share Purchase Plan. The Share Purchase Plan is not intended to be an "employee stock purchase plan" within the meaning of Section 423 of the Code, as amended. During 2024, 2023 and 2022, 13,725, 13,177, and 9,747 Common Shares were purchased under the Share Purchase Plan, respectively. As of the date hereof, no NEOs participate in the Share Purchase Plan.

# Impact of Accounting and Tax Treatment

Cash-based compensation, including salary and bonus, is generally charged as an expense in the period in which the amounts are earned by the NEO. The Company expenses the cost of share-based compensation, including Restricted Share Units and Restricted LTIP Units, in its financial statements in accordance with ASC Topic 718. In accordance with ASC Topic 718, the grant date fair value of equity awards is recognized into expense on a straight-line or graded-vesting basis, as appropriate, over the vesting period.

Section 162(m) of the Code limits to \$1 million the deduction that publicly traded corporations may take for compensation paid to "covered employees" of the corporation. Treasury regulations under Section 162(m) (the "Regulations") apply Section 162(m)'s \$1 million deduction limit to a REIT's distributive share of any compensation paid by the REIT's operating partnership to certain current and former executive officers of the REIT. The guidance under the Regulations applies to all compensation deductible in tax years ending on or after December 20, 2019 other than compensation paid pursuant to a written binding contract in effect on December 20, 2019 that is not subsequently materially modified. To the extent that compensation paid to our executive officers does not qualify for deduction under Section 162(m), a larger portion of shareholder distributions may be subject to U.S. federal income taxation as dividend income rather than return of capital.

## Timing of Equity Grants

The Company does not in any way time its share awards to the release of material non-public information. The CEO meets with the Compensation Committee in January, February or March of each year and recommends the share awards for the NEOs, other than himself to be granted for the prior year. The Compensation Committee reviews the recommendations and then recommends the awards to the full Board of Trustees for approval. The awards are granted in the first quarter of the current year. There is no consequence for selling vested Common Shares but the Company does require NEOs and Trustees to hold such Common Shares in accordance with the mandates for share ownership for NEOs and Trustees.

The Company did not grant any stock options, stock appreciation rights or similar option-like instruments in 2024.

Relationship of Compensation Policies and Practices to Risk Management

The Compensation Committee has considered the risks arising from the Company's compensation policies and practices for its employees, and does not believe those risks are reasonably likely to have a material adverse effect on the Company.

# SUMMARY COMPENSATION TABLE

The following table lists the annual compensation for the fiscal years 2024, 2023 and 2022 awarded to the NEOs. Compensation included in the table relating to bonus and share awards reflect amounts granted with respect to the periods reflected.

For information relating to the elements of compensation discussed in the Summary Compensation Table, please refer to the "Compensation Discussion and Analysis" above.

Name and Principal Position	Year	Salary (\$)	Bonus (\$)	Stock Awards (\$) (1)	Option Awards (\$)	Non-Equity Incentive Plan Compensation (\$)	Change in Pension Value and Nonqualified Deferred Compensation Earnings (\$)	All Other Compensation (\$) (3)	Total (\$)
							<del></del> -	-	
Kenneth F. Bernstein	2024	850,000	_	3,315,800	_	2,059,264 (2)	_	10,638	6,235,702
Chief Executive	2023	850,000	_	3,359,692	_	1,903,182 (2)	_	10,188	6,123,062
Officer and President	2022	850,000	_	3,608,086	_	1,686,550 (2)		9,438	6,154,074
(Principal Executive Officer)									
John Gottfried	2024	509,000	_	929,715	_	503,938 (2)	_	10,638	1,953,291
Chief Financial Officer	2023	494,000	_	1,033,460	_	445,433 (2)	_	10,188	1,983,081
and Executive Vice President	2022	475,000	_	1,013,962	_	969,727 (2)	_	9,438	2,468,127
(Principal Financial Officer)									
Jason Blacksberg	2024	487,000	_	574,245	_	484,313 (2)	_	10,638	1,556,196
Chief Legal Officer	2023	473,000	_	638,335	_	502,526 (2)	_	10,188	1,624,049
and Executive Vice President	2022	455,000	_	620,854	_	574,688 (2)	_	9,438	1,659,980
Joseph Napolitano	2024	402,000	_	492,211	_	399,023 (2)	_	10,638	1,303,872
Chief Administrative	2023	390,000	_	547,116	_	415,815 (2)	_	10,181	1,363,112
Officer and Senior Vice President	2022	375,000	_	555,406	_	473,637 (2)	_	9,413	1,413,456

Reginald	2024	412.000		202.005				10.620	005 442
Livingston	2024	412,000	_	382,805	_	_	_	10,638	805,443
Chief									
Investment									
Officer and									
Executive Vice	e								
President									

#### Notes:

- (1) Pursuant to SEC rules, the amounts disclosed in this column reflects the grant date fair value of each Restricted Share Unit and Restricted LTIP Unit award calculated in accordance with ASC Topic 718. The grant date fair values of performance-based awards included in this table were calculated based on the outcome of performance measured at probable achievement of the performance metrics, which we deemed to be at maximum levels. For further information as to the Company's Restricted Share Unit and Restricted LTIP Unit awards issued to employees, see Note 13 (Share Incentive and Other Compensation) to the Consolidated Financial Statements in the Company's Annual Report on Form 10-K for the fiscal year ended December 31, 2024 filed with the SEC on February 14, 2025.
- (2) Cash bonus was received in the form of Restricted LTIP Units. The number of Restricted LTIP Units granted in connection with this portion of the LTIP Unit award were at a 20% discount as discussed above for 2023 performance but granted in 2024.
- (3) Detail reflected in the All Other Compensation Table below.

# ALL OTHER COMPENSATION TABLE

Kenneth F.

_		Bernstein		Jol	John Gottfried			Jason Blacksberg		
	2024	2023	2022	2024	2023	2022	2024	2023	2022	
Perquisites and other personal benefits, unless the aggregate amount is less than \$10,000 \$	s <u> </u>	S — \$	_	\$ - \$	— \$	_	\$ — :	\$ - \$	_	
Annual Company contributions or allocations to vested and unvested defined contribution plans (1)	10,350	9,900	9,150	10,350	9,900	9,150	10,350	9,900	9,150	
The dollar value of insurance premiums paid by the Company on life insurance policies for the benefit of the NEO	288	288	288		288	288	288	288	288	
Total Other Compensation \$	10,638	5 10,188 \$	9,438	\$ 10,638 \$	10,188 \$	9,438	\$ 10,638	\$ 10,188 \$	9,438	

	Joseph Napolitano				no	Reginald Livingston		
	2024		2023		2022		2024	
Perquisites and other personal benefits, unless the aggregate amount is less than \$10,000	\$ _	\$	_	\$	_	\$	_	
Annual Company contributions or allocations to vested and unvested defined contribution plans (1)	10,350		9,900		9,150		10,350	
The dollar value of insurance premiums paid by the Company on life insurance policies for the benefit of the NEO	288		281		263		288	
Total Other Compensation	\$ 10,638	\$	10,181	\$	9,413	\$	10,638	

Notes:

<sup>(1)</sup> Represents contributions made by the Company to the account of the NEO under the Company's 401(k) Plan.

# GRANTS OF PLAN-BASED AWARDS

Pursuant to the Company's Share Incentive Plans, the Company granted annual bonus unit awards and long-term incentive awards to the NEOs on February 16, 2024 (with respect to services rendered in the fiscal year ended 2023). The annual bonus unit awards consisted of time-based unvested Restricted LTIP Units. The total long-term incentive awards consisted of unvested Restricted LTIP Units which were allocated 50% as time-based awards and 50% as performance-based awards. For the 50% performance-based award, the number of Restricted LTIP Units will be calculated over a three-year period as described above.

The following table provides a summary of all grants awarded to the NEOs during 2024:

		Estimated Future Payou Incer	nts Under Perfor ntive Plan Awar		All Other Stock Awards: Number of Shares or Units	Grant Date Fair Value of Stock and Option Awards (\$)
Name	Grant Date	Threshold	Target	Maximum		
		(#)	(#) (1)	(#)	(#)	(2)
Kenneth F. Bernstein	2/16/2024	_	_	_	148,362 (3)	2,059,264
	2/16/2024	46,893	93,786	187,572	_	2,014,050
	2/16/2024				93,786 (3)	1,301,750
	_	46,893	93,786	187,572	242,148	5,375,064
John Gottfried	2/16/2024	_	_	_	36,438 (4)	503,938
	2/16/2024	12,456	24,912	49,824	_	534,362
	2/16/2024				24,912 (3)	395,353
		12,456	24,912	49,824	61,350	1,433,653
	·-	_				
Jason Blacksberg	2/16/2024	_	_	_	35,019 (4)	484,313
	2/16/2024	7,694	15,387	30,774	_	330,053
	2/16/2024	_			15,387 (3)	244,192
		7,694	15,387	30,774	50,406	1,058,558
Y 1						
Joseph Napolitano	2/16/2024	_	_	_	28,852 (4)	399,023
	2/16/2024	6,595	13,189	26,378	_	282,902
	2/16/2024	<u> </u>			13,189 (3)	209,309
	_	6,595	13,189	26,378	42,041	891,234
	·-					
Reginald Livingston	2/16/2024	5,129	10,257	20,514	_	220,011
	2/16/2024	_	_	_	10,258 (3)	162,794
		5,129	10,257	20,514	10,258	382,805
	-					

#### Notes:

- (1) Represents the performance-based portion of the 2023 awards. With regards to Mr. Bernstein, these awards will be earned over 5 years with 60% earned at the end of the third year subject to the Company meeting certain performance thresholds. The remaining 40% will be earned ratably over the following two years, provided that the initial 60% is earned as described above. With regards to other NEO's, these awards will be earned over 3 years with 100% earned at the end of the third year. All performance-based awards are subject to a two-year post-vesting hold period. The holders of these Restricted LTIP Units are entitled to receive distributions currently in an amount equal to 10% of the per share dividend paid to holders of Common Shares for the maximum number of Restricted LTIP Units that may be earned.
- (2) Calculated in accordance with ASC Topic 718. The grant date fair values of performance-based awards were calculated based on the probable outcome of performance measured at target levels at the time of the grant.
- (3) The Restricted LTIP Units vest over 5 years with 20% vesting on January 6, 2025 and 20% on each anniversary thereof. The holders of these Restricted LTIP Units are entitled to receive distributions currently in an amount equal to the per share dividend paid to holders of Common Shares.
- (4) The Restricted LTIP Units vest over 3 years with 33% vesting on January 6, 2025 and 33% on each anniversary thereof and are subject to a two-year post-vesting hold period. The holders of these Restricted LTIP Units are entitled to receive distributions currently in an amount equal to the per share dividend paid to holders of Common Shares.

# **OUTSTANDING EQUITY AWARDS AT FISCAL YEAR-END**

			Stock	Awards	
Name	Grant Date	Number of Shares or Units of Stock That Have Not Vested	Market Value of Shares or Units of Stock That Have Not Vested	Equity Incentive Plan Awards:  Number of Unearned Shares, Units or Other Rights That Have Not Vested	Equity Incentive Plan Awards: Market or Payout Value of Unearned Shares, Units or Other Rights That Have Not Vested
		(#) (1)	(\$) (2)	(#) (9)	(\$) (2) (9)
Kenneth F. Bernstein	2/13/2020	11,596 (3)	280,159	_	_
	2/13/2020	14,044 (3)	339,303	_	_
	2/18/2021	37,943 (4)	916,703	_	_
	2/18/2021	33,480 (4)	808,877	23,904	577,521
	2/18/2022	48,464 (5)	1,170,890	_	_
	2/18/2022	59,282 (5)	1,432,253	125,196	3,024,735
	2/17/2023	84,047(6)	2,030,576	_	_
	2/17/2023	122,296(6)	2,954,671	210,112 (10)	5,076,306
	2/16/2024	93,786(7)	2,265,870	_	_
	2/16/2024	148,362 (7)	3,584,426	187,572 (11)	4,531,740
		653,300	15,783,728	546,784	13,210,302
John Gottfried	2/13/2020	2,811 (3)	67,914	_	_
	2/13/2020	2,014 (3)	48,658	_	_
	2/18/2021	9,971 (4)	240,899	_	_
	2/18/2021	9,676 (4)	233,772	6,820	164,771
	2/18/2022	11,741 (5)	283,663	_	_
	2/18/2022	30,085 (5)	726,854	30,329	732,749

	2/17/2023	16,746 (6)	404,583	_	_
	2/17/2023	21,950 (6)	530,312	55,810 (10)	1,348,370
	2/16/2024	24,912 (7)	601,874	_	_
	2/16/2024	36,438 (8)	880,342	49,824 (12)	1,203,748
		166,344	4,018,871	142,783	3,449,638
Jason Blacksberg	2/13/2020	1,572 (3)	37,980	_	_
	2/13/2020	3,907 (3)	94,393	_	_
	2/18/2021	5,144 (4)	124,279	_	_
	2/18/2021	10,938 (4)	264,262	3,240	78,278
	2/18/2022	9,087 (5)	219,542	_	_
	2/18/2022	17,829 (5)	430,749	15,650	378,104
	2/17/2023	13,788 (6)	333,118	_	_
	2/17/2023	28,212 (6)	681,602	34,472 (10)	832,844
	2/16/2024	15,387 (7)	371,750	_	_
	2/16/2024	35,019 (8)	846,059	30,774 (12)	743,500
		140,883	3,403,734	84,136	2,032,726
Joseph Napolitano	2/13/2020	1,375 (3)	33,220	_	_
	2/13/2020	3,171 (3)	76,611	_	_
	2/18/2021	4,501 (4)	108,744	_	_
	2/18/2021	9,014 (4)	217,778	2,836	68,518
	2/18/2022	8,330 (5)	201,253	_	_
	2/18/2022	14,694 (5)	355,007	13,693	330,823
	2/17/2023	11,824 (6)	285,668	_	_
	2/17/2023	23,344 (6)	563,991	29,546 (10)	713,831
	2/16/2024	13,189 (7)	318,646	_	_
	2/16/2024	28,852 (8)	697,064	26,378 (12)	637,292
		118,294	2,857,982	72,453	1,750,464
Reginald Livingston	2/18/2021	2,252 (4)	54,408	_	_
	2/18/2021	_	_	1,420	34,307
	2/18/2022	2,651 (5)	64,048	_	_
	2/18/2022	9,465 (5)	228,674	6,846	165,399
	2/17/2023	9,192 (6)	222,079	_	_
	2/17/2023	_	_	22,982 (10)	555,245
	2/16/2024	10,258 (7)	247,833	_	_
	2/16/2024	_	_	20,514 (12)	495,618
		33,818	817,042	51,762	1,250,569

#### Notes:

- (1) Represents the time-based portion of the awards.
- (2) Market value computed by multiplying the closing market price of the Company's Common Shares of \$24.16 as of December 31, 2024, the final trading day of the calendar year, by the number of Restricted Share Units or Restricted LTIP Units that have not vested.
- (3) Restricted LTIP Units vest over five years with the last vesting on January 6, 2025.
- (4) Restricted LTIP Units vest over five years with the last vesting on January 6, 2026.
- (5) Restricted LTIP Units vest over five years with the last vesting on January 6, 2027.
- (6) Restricted LTIP Units vest over five years with the last vesting on January 6, 2028.
- (7) Restricted LTIP Units vest over five years with the last vesting on January 6, 2029.
- (8) Restricted LTIP Units vest over three years with the last vesting on January 6, 2029.
- (9) Represents the performance-based portion of the awards.
- (10) The calculation period for these awards will be measured from January 1, 2023 through December 31, 2025. The number of awards that will ultimately vest will be based on (i) 50% based on the Company's total shareholder return as compared to the Nareit Equity Shopping Center Index, (ii) 25% based on the Company's total shareholder return as compared to the Nareit Equity Retail Index and (iii) 25% based on the Company's same-property net operating income growth. 60% of the awards will vest on January 6, 2026, 20% on January 6, 2027 and 20% on January 6, 2028.
- (11) The calculation period for these awards will be measured from January 1, 2024 through December 31, 2026. The number of awards that will ultimately vest will be based on (i) 50% based on the Company's total shareholder return as compared to the Nareit Equity Shopping Center Index, (ii) 25% based on the Company's total shareholder return as compared to the Nareit Equity Retail Index and (iii) 25% based on the Company's same-property net operating income growth. 60% of the awards will vest on January 6, 2027, 20% on January 6, 2028 and 20% on January 6, 2029.
- (12) The calculation period for these awards will be measured from January 1, 2024 through December 31, 2026. The number of awards that will ultimately vest will be based on (i) 50% based on the Company's total shareholder return as compared to the Nareit Equity Shopping Center Index, (ii) 25% based on the Company's total shareholder return as compared to the Nareit Equity Retail Index and (iii) 25% based on the Company's same-property net operating income growth. 100% of the awards will vest on January 6, 2027.

#### OPTION EXERCISES AND STOCK VESTED

The Option Exercises and Stock Vested Table provides a summary of all values realized by the NEOs upon the exercise of options and similar instruments or the vesting of Restricted Share Units or Restricted LTIP Units during the last fiscal year.

			Option Aw	vards	Stock Aw	ards
Name	Grant Date	Exercise/Vesting Date	Number of Shares Acquired on Exercise (#)	Value Realized on Exercise (\$)	Number of Shares Acquired on Vesting (#)	Value Realized on Vesting (\$) (1)
Kenneth F. Bernstein	2/14/2019	1/6/2024	_	_	19,584	329,403
	2/13/2020	1/6/2024	_	_	25,636	431,198
	2/18/2021	1/6/2024	_	_	71,568	1,203,774
	2/18/2022	1/6/2024	_	_	35,914	604,073
	2/17/2023	1/6/2024			51,586	867,677
					204,288	3,436,124
John Gottfried	2/14/2019	1/6/2024	_	_	5,520	92,846
	2/13/2020	1/6/2024	_	_	4,824	81,140
	2/18/2021	1/6/2024			19,246	323,718
	2/18/2022	1/6/2024	_	_	13,941	234,488
	2/17/2023	1/6/2024			12,897	216,928
					56,428	949,120
Jason Blacksberg	2/14/2019	1/6/2024	_	_	3,549	59,694
	2/13/2020	1/6/2024	_	_	5,479	92,157
	2/18/2021	1/6/2024	_	_	12,903	217,028

	2/18/2022	1/6/2024	_	_	8,972	150,909
	2/17/2023	1/6/2024	_	_	10,500	176,610
			_	_	41,403	696,398
Joseph						
Napolitano	2/14/2019	1/6/2024	_	_	3,610	60,720
	2/13/2020	1/6/2024	_	_	4,546	76,464
	2/18/2021	1/6/2024	_	_	11,013	185,239
	2/18/2022	1/6/2024	_	_	7,674	129,077
	2/17/2023	1/6/2024	_	_	8,791	147,865
			_	_	35,634	599,365
				:		
Reginald						
Livingston	2/18/2021	1/6/2024	_	_	3,253	54,715
	2/18/2022	1/6/2024	_	_	4,038	67,919
	2/17/2023	1/6/2024	_	_	2,298	38,652
					9,589	161,286
				=		

#### Note:

# EMPLOYMENT AND SEVERANCE AGREEMENTS WITH NAMED EXECUTIVE OFFICERS

The Company has entered into an employment agreement with Mr. Bernstein and severance agreements with each of the other NEOs.

# Kenneth F. Bernstein Amended and Restated Employment Agreement

On March 31, 2014, the Company and Kenneth F. Bernstein entered into an amended and restated employment agreement, which extended his position as President and CEO for three years, renewable for successive yearly periods thereafter. Under the agreement, Mr. Bernstein is subject to a 15-month post-termination non-compete and non-poaching provision if his employment terminates under certain circumstances. Mr. Bernstein's base salary is subject to an annual review and adjustment by the Board of Trustees, based on recommendations of the Compensation Committee.

Each year during the term of Mr. Bernstein's employment, the full Board of Trustees (excluding Mr. Bernstein), at the Compensation Committee's recommendation, considers Mr. Bernstein for an incentive bonus (to be determined by the Compensation Committee and recommended for approval to the full Board of Trustees) and discretionary bonuses payable in cash, Restricted Share Units, options, Restricted LTIP Units, or any combination thereof, as the Board of Trustees and the Compensation Committee may approve. Mr. Bernstein is also entitled to participate in all benefit plans, health insurance, disability, retirement and incentive compensation plans generally available to the Company's executives.

Severance Agreements for Named Executive Officers Other than Mr. Bernstein

The Company has entered into severance agreements with each of the NEOs other than Mr. Bernstein. These agreements provide for certain termination or severance payments to be made by the Company to a NEO in the event of his/her termination of employment as the result of his/her Death, Disability, discharge for Cause or Without Cause, resignation or a termination by the NEO for Good Reason or upon a Change of Control (the terms, "Death," "Disability," "Cause," "Without Cause," "Good Reason" and "Change of Control" each as defined below). If the NEO's employment is terminated either because he/she is discharged without Cause or due to a termination by the NEO for Good Reason, the Company will be required to make a lump sum payment equal to among other things, unpaid salary and bonus, severance and pro rata bonus, each paid in accordance with the terms and conditions of such agreements. These payments will be reduced to the extent that they would otherwise be considered parachute payments within the meaning of Section 280G of the Code.

<sup>(1)</sup> Value based on the market value of the Company's Common Shares on the vesting date. The closing price of the Company's Common Shares was \$16.82 on January 6, 2024.

#### Cause

The Company has the right to terminate a NEO's employment for "Cause", which is defined to mean the NEO has: (A) deliberately made a misrepresentation in connection with, or willfully failed to cooperate with, a bona fide internal investigation or an investigation by regulatory or law enforcement authorities, after being instructed by the Company to cooperate, or willfully destroyed or failed to preserve documents or other materials known to be relevant to such investigation, or willfully induced others to fail to cooperate or to produce documents or other materials; (B) materially breached (other than as a result of the NEO's incapacity due to physical or mental illness or death) his/her material duties hereunder, which breach is demonstrably willful and deliberate on NEO's part, is committed in bad faith or without reasonable belief that such breach is in the best interests of the Company and such breach is not cured within a reasonable period of time after written notice from the Company specifying such breach (but in any event, no less than 90 days thereafter) in which NEO is diligently pursuing cure; (C) engaged in conduct constituting a material act of willful misconduct in connection with the performance of his/her duties, including, without limitation, misappropriation of funds or property of the Company other than the occasional customary and de minimis use of Company property for personal purposes; (D) materially violated a material Company policy, including but not limited to a policy set forth in the Company's employee handbook; (E) disparaged the Company, its officers, trustees, employees or partners; or (F) committed a felony or misdemeanor involving moral turpitude, deceit, dishonesty or fraud.

#### Death

A NEO's employment will terminate upon his/her death ("Death").

# **Disability**

The Company has the right to terminate a NEO's employment due to "Disability" in the event that there is a reasonable determination by the Company that the NEO has become physically or mentally incapable of performing his/her duties under the agreement and such Disability has disabled the NEO for a cumulative period of 180 days within a twelve-month period.

# **Good Reason**

A NEO has the right to terminate his employment for "Good Reason," which is defined to mean: (A) upon the occurrence of any material breach of this Agreement by the Company; (B) without NEO's consent, a material, adverse alteration in the nature of the NEO's duties, responsibilities or authority, or in the 18-month period following a Change of Control only, upon the determination by the NEO (which determination will be conclusive and binding upon the parties hereto provided it has been made in good faith and in all events will be presumed to have been made in good faith unless otherwise shown clear and convincing evidence) that a material negative change in circumstances has occurred following a Change of Control; (C) without NEO's consent, upon a reduction in the NEO's base salary or a reduction of 10% or greater in NEO's other compensation and employee benefits (which includes a 10% or greater reduction in target cash and equity bonus, or a 10% or greater reduction in total bonus opportunity, but in all cases excludes any grants made under the Long-Term Incentive Alignment Program); or (D) if the Company relocates the NEO's office requiring the NEO to increase his/her commuting time by more than one hour, or in the 18-month period following a Change of Control only, upon the Company requiring the NEO to travel away from the NEO's office in the course of discharging the NEO's responsibilities or duties under the agreement at least 20% more than was required of the NEO in any of the three full years immediately prior to the Change of Control, without, in either case, the NEO's prior written consent. Any notice under the agreement by the NEO must be made within 90 days after the NEO first knows or has reason to know about the occurrence of the event alleged to be Good Reason.

#### Without Cause

The Company has the right to terminate a NEO's employment without Cause.

# **Upon a Change of Control and Termination**

The NEOs may be entitled to benefits upon a Change of Control and termination of their employment as discussed below.

"Change of Control" has the meaning as set forth in the employment agreement or severance agreements, as applicable.

# SPECIFIC CIRCUMSTANCES THAT WOULD TRIGGER PAYMENTS UNDER THE EMPLOYMENT AND SEVERANCE AGREEMENTS AND POTENTIAL PAYMENTS UPON TERMINATION OR CHANGE OF CONTROL

The specific circumstances that would trigger payments and amount of compensation that would be paid by the Company under Mr. Bernstein's employment agreement and the other NEOs' severance agreements are as follows:

Compensation upon Termination of Employment by the Company for Cause or Voluntarily By the NEO

In the event the Company terminates a NEO's employment for Cause, or a NEO voluntarily terminates his employment without Good Reason, the Company will pay that NEO any unpaid annual base salary at the rate then in effect accrued through and including the date of termination and any accrued vacation pay. In addition, in such event, the NEO will be entitled to exercise any options which, as of the date of termination, have vested and are exercisable in accordance with the terms of the applicable option grant agreement or plan. All options, LTIP Units, other share-based or other incentive awards, and any grants under the Long-Term Incentive Alignment Program ("FIAP") which have not vested on the date of termination will automatically terminate and be forfeited.

Compensation under Mr. Bernstein's Employment Agreement upon Termination of Employment upon Death, Disability, Without Cause or for Good Reason or Change of Control and Termination of Employment

In the event of termination by the Company of Mr. Bernstein's employment as a result of his Death, Disability, Without Cause or by Mr. Bernstein for Good Reason, subject to the execution of a release of claims by Mr. Bernstein (other than in the case of Death), the Company is obligated to pay or provide to Mr. Bernstein, his estate or personal representative, the following: (i) any unpaid accrued salary through and including the date of termination; plus (ii) an amount equal to three times his current salary; (iii) an additional amount equal to three times the average of the cash value of the bonuses (whether awarded as cash incentive bonuses or in Restricted Share Units or Restricted LTIP Units, the value of the latter to be calculated as of the date of the award) awarded to Mr. Bernstein for each of the last two years immediately preceding the year in which Mr. Bernstein's employment is terminated; (iv) a further amount computed at an annualized rate equal to the average of the cash incentive bonuses awarded to Mr. Bernstein for each of the last two years, prorated for the year of termination; (v) reimbursement of expenses incurred prior to date of termination; (vi) all incentive compensation payments whether share based or otherwise that are subject to a vesting schedule including Restricted Share Units, Restricted LTIP Units and options shall immediately vest as of the date of the termination; and (vii) continuation of health coverage for two years with the exception of termination upon Death. Following a Change of Control together with either a termination Without Cause or by Mr. Bernstein for Good Reason within 12 months thereafter, the Company will be obligated to make the same payments described above. Mr. Bernstein is not entitled to any additional Change of Control benefit.

Compensation under the Severance Agreements upon Termination of Employment upon Death, Disability, Without Cause or By Other Named Executive Officers for Good Reason or Change of Control and Termination of Employment

In the event of termination by the Company of the employment of a NEO as a result of the NEO's Death or Disability, the Company is obligated to pay or provide such NEO, the following: (i) any unpaid accrued salary through and including the date of termination, (ii) an amount equal to one times the current annual base salary; (iii) an additional amount equal to one times the average cash bonus (whether electively taken as cash or equity) awarded for each of the last two years immediately preceding the year in which the NEO's employment is terminated; (iv) a pro-rata portion of such NEO's cash bonus (based upon the average of the last two years' bonuses); (v) reimbursement of expenses incurred prior to date of termination; and (vi) COBRA health continuation for one year. All share options and other share, LTIP, FIAP or incentive-based awards that are scheduled to vest solely on the NEO's continued employment through each applicable vesting date will immediately vest as of the date of the termination; and all awards subject to performance-based vesting will remain outstanding until the conclusion of the applicable performance period as set forth in the respective award grant agree ment.

In the event of termination by the Company of the employment of a NEO without Cause or by the NEO for Good Reason not in connection with a Change of Control, the Company is obligated to pay or provide to the NEO the full benefits described above. In addition, a NEO will be entitled to receive an amount equal to one times the current annual base salary and the average cash bonus (whether electively taken as cash or equity) awarded for each of the last two years immediately preceding the year in which the NEO's employment is terminated. All share options and other share, LTIP, FIAP or incentive-based awards that are scheduled to vest solely on the NEO's continued employment through each applicable vesting date will immediately vest as of the date of the termination; and all awards subject to performance-based vesting will continue to be governed by the applicable award agreement.

Following a Change of Control together with either Termination Without Cause or for Good Reason, the Company is obligated to pay or provide to the NEO the full benefits described above under Termination without Cause or for Good Reason not in connection with a Change of Control. In addition, the NEO will be entitled to receive an amount equal to 0.75 times the current annual base salary and the average of the cash value of the bonuses (whether electively taken as cash or equity) awarded for each of the last two years immediately preceding the year in which the NEO's employment is terminated; and continued medical benefits of said NEO for an additional six months. All share options and other share, LTIP, FIAP or incentive-based awards that are scheduled to vest solely on the NEO's continued employment through each applicable vesting date will immediately vest as of the date of the consummation of a Change of Control; and all awards subject to performance-based vesting will continue to be governed by the applicable award agreement.

Acceleration of Vesting and Forfeiture of Awards under Share Incentive Plans

In addition to the termination payments discussed above, the Share Incentive Plans provide for accelerated vesting of awards in certain circumstances involving a Change of Control of the Company. These plans also provide for forfeiture of awards in certain circumstances, such as in the event of a termination for cause.

# POTENTIAL PAYMENTS TO NAMED EXECUTIVE OFFICERS UPON TERMINATION

The following table estimates the potential payments and benefits to the NEOs upon termination of employment and Change of Control, assuming the event occurred on December 31, 2024. These estimates do not reflect the actual amounts that would be paid to such persons, which would only be known at the time they become eligible for payment and would only be payable if the specified event occurs.

# POTENTIAL PAYMENTS UPON TERMINATION OR CHANGE OF CONTROL

Name	Cash Severance (\$) (1)	Bonus Severance (\$)		Options Awards (\$)	Stock Awards (\$) (4) (5)	Other Benefits (\$) (6)
Kenneth F. Bernstein						
For Cause or Voluntary Resignation	_	_		_	_	_
Death	2,550,000	18,503,096	(2)	_	28,994,030	_
Disability	2,550,000	18,503,096	(2)	_	28,994,030	38,082
Good Reason	2,550,000	18,503,096	(2)	_	28,994,030	38,082
Without Cause	2,550,000	18,503,096	(2)	_	28,994,030	38,082
Change of Control and Termination	2,550,000	18,503,096	(2)	_	28,994,030	38,082
Change of Control	_	_	(2)	_	28,994,030	_
John Gottfried						
For Cause or Voluntary Resignation	_	_		_	_	_
Death	509,000	1,162,496	(3)	_	7,468,509	28,553
Disability	509,000	1,162,496	(3)	_	7,468,509	28,553
Good Reason	1,018,000	1,743,744	(3)	_	7,468,509	28,553
Without Cause	1,018,000	1,743,744	(3)	_	7,468,509	28,553
Change of Control and Termination	1,399,750	2,179,680	(3)	_	7,468,509	42,830
Change of Control	_	_	(3)	_	7,468,509	_
Jason Blacksberg						
For Cause or Voluntary Resignation	_	_		_	_	_
Death	487,000	1,102,788	(3)	_	5,436,460	28,552
Disability	487,000	1,102,788	(3)	_	5,436,460	28,552

Good Reason	974,000	1,654,182	(3)	_	5,436,460	28,552
Without Cause	974,000	1,654,182	(3)	_	5,436,460	28,552
Change of Control and Termination	1,339,250	2,067,728	(3)	_	5,436,460	42,828
Change of Control	_	_	(3)	_	5,436,460	_
Joseph Napolitano						
For Cause or Voluntary Resignation	_	_		_	_	_
Death	402,000	911,619	(3)	_	4,608,446	28,554
Disability	402,000	911,619	(3)	_	4,608,446	28,554
Good Reason	804,000	1,367,429	(3)	_	4,608,446	28,554
Without Cause	804,000	1,367,429	(3)	_	4,608,446	28,554
Change of Control and Termination	1,105,500	1,709,286	(3)	_	4,608,446	42,831
Change of Control	_	_	(3)	_	4,608,446	_
Reginald Livingston						
For Cause or Voluntary Resignation	_	_		_		_
Death	412,000	939,350	(3)	_	2,067,611	28,552
Disability	412,000	939,350	(3)	_	2,067,611	28,552
Good Reason	824,000	1,409,025	(3)	_	2,067,611	28,552
Without Cause	824,000	1,409,025	(3)	_	2,067,611	28,552
Change of Control and Termination	1,133,000	1,761,281	(3)	_	2,067,611	42,828
Change of Control	_	_	(3)	_	2,067,611	_

#### Notes:

- (1) Reflects three years of severance salary for Mr. Bernstein. For the other NEOs, reflects one year of severance salary in the case of termination as a result of Death or Disability, two years of severance salary in the case of termination by the Company Without Cause or by the NEO for Good Reason not in connection with a Change in Control and 2.75 years of severance salary in the case of a Change of Control together with either termination Without Cause or for Good Reason.
- (2) Reflects three years of severance bonuses and a pro-rated cash bonus for Mr. Bernstein.
- (3) Reflects one year of severance bonus and a pro-rated cash bonus in the case of termination as a result of Death or Disability, two years of severance bonus and a pro-rated cash bonus in the case of termination by the Company Without Cause or by the NEO for Good Reason not in connection with a Change in Control and 2.75 years of severance bonus and a pro-rated cash bonus in the case of a Change of Control together with either termination Without Cause or for Good Reason.
- (4) Reflects the payment upon the immediate vesting of all Restricted Share Units and Restricted LTIP Units with the exception of those subject to performance measurement periods. In the case of Restricted Share Units and Restricted LTIP Units subject to performance measurement periods, they will remain unvested until such time as the measurement period is completed and will be measured at that time. For the purposes of this table, those Restricted Share Units and Restricted LTIP Units have been valued at their target amount.
- (5) Restricted Share payments based on the number of shares times \$24.16, the closing price of the Company's Common Shares on December 31, 2024.
- (6) Represents the value of health coverage benefits for 12 months.

# **CEO Compensation Pay Ratio**

For 2024, the Company estimated the ratio between the CEO's total compensation and the median annual total compensation of all employees (except the CEO). In searching for the median employee, base compensation totals in 2024 were considered. The "Median Employee" was identified using the base compensation of all full-time, part-time, and temporary employees employed by the Company on December 31, 2024, then the Median Employee's compensation was calculated under the Summary Compensation Table rules. The CEO had annual total compensation of \$6,235,702 and the Median Employee had annual total compensation of \$126,500. Therefore, the CEO's annual total compensation is estimated as 49 times that of the median of the annual total compensation of all employees. Given the different methodologies that various public companies will use to determine an estimate of their pay ratio, the estimated ratio reported above should not be used as a basis for comparison between companies.

#### BOARD OF TRUSTEES COMPENSATION

Each Trustee who is not also an officer and full-time employee of the Company or the Operating Partnership receives the following trustee compensation:

	2024	2025
Standard Trustee Retainers (excluding Lead Trustee):		
Annual cash fee	\$75,000	\$80,000
Annual equity fee (payable in Restricted Share Units or Restricted LTIP Units)	100,000	120,000
Total Retainer	\$175,000	\$200,000
Annual cash fee	\$175,000	\$125,000
Annual equity fee (payable in Restricted Share Units or	100,000	150,000
Restricted LTIP Units)	100,000	150,000
Total Retainer	\$275,000	\$275,000
Committee-Related Fees:		
Audit Committee Chair	25,000	25,000
Other Committee Chair	15,000	20,000

The Restricted Share Units or Restricted LTIP Units issued to Trustees in the above table vest over three years with 33% vesting on each of the next three anniversaries of the grant date. Trustees have the option to convert all or part of any cash payment due to them to Common Shares or LTIP Units with a vesting period of one year at a 10% discount to the preceding 20-day average share price from the date of the 2024 Annual Meeting. No dividends are paid currently on Restricted Share Units but instead cumulate and are paid when they vest.

Trustees who are officers and full-time employees of the Company or its subsidiaries receive no separate compensation for service as a Trustee or Committee member. Additionally, members of the Board of Trustees are reimbursed for travel and lodging expenses associated with attending meetings of the Board and committees of the Board.

Pursuant to the Company's 2006 Deferred Compensation Plan, as amended (the "Deferred Compensation Plan"), Trustees may elect to defer receipt of their annual trustee fees. Each Trustee participating in the Deferred Compensation Plan has an account, which the administrator credits with a number of Common Shares having a fair market value (as of the date of the credit) equal to the amount of the participant's compensation that the Trustee has elected to defer and would otherwise have been paid in cash or other property to the Trustee during the preceding month. The Deferred Compensation Plan generally allows the Trustees to defer receipt of their compensation and, therefore, defer paying tax on that compensation. To defer eligible compensation for any given calendar year, a Trustee must make a written election at least 30 days before the calendar year begins. The Company will credit each Trustee's deferred compensation account with additional Common Shares that (i) have a fair market value, when credited, equal to the product of any per

Common Share cash dividend paid during the prior quarter and the number of Common Shares credited to the Trustee's account and (ii) equitably adjust the Trustee's account for any share dividends that would have been paid during the prior month with respect to the Common Shares credited to the Trustee's account on the last day of the prior quarter. A Trustee's account will be paid to the Trustee upon the occurrence of one or more permissible payment triggers elected by the Trustee, which may include a date certain, a change of control of the Company, or his or her separation of service from the Company and will be paid to his or her beneficiaries in the event of his or her death, in each case based on the timeframe for distributions specified in the Trustee's deferral election form. Under certain circumstances, the Board may permit a Trustee to withdraw a limited number of Common Shares from his or her account if the Trustee suffers a Hardship (as defined in the Deferred Compensation Plan).

No Trustees elected to defer compensation for 2024.

See the Trustees Compensation Table below for a summary of the compensation paid to the members of the Board of Trustees during 2024.

#### TRUSTEE COMPENSATION

Name	Fees Earned or Paid in Cash (\$)	Stock Awards (\$)	_	Option Awards (\$)	Non-Equity Incentive Plan Compensation (\$)	Change in Pension Value and Nonqualified Deferred Compensation Earnings (\$)	All Other Compensation (\$) (7)	Total (\$)
Lee S. Wielansky (1)	125,000	155,827	(3)	_	_	_	39,976	320,803
Mark Denien	_	211,489	(4)	_	_	_	20,405	231,894
Kenneth A. McIntyre	75,000	100,182		_	_	_	14,665	189,847
William T. Spitz	_	200,363	(5)	_	_	_	12,845	213,208
Lynn C. Thurber	_	200,363	(6)	_	_	_	13,446	213,809
**								
Hope Woodhouse	75,000	100,182		_	_	_	5,297	180,479
C. David Zoba	90,000	100,182		_	_	_	50,799	240,981

#### Notes:

- (1) Mr. Wielansky is the Independent Lead Trustee.
- (2) Reflects 5,862 Restricted Share Units or Restricted LTIP Units granted in 2024 to each Trustee, which vest over three years with 33% vesting on each of the next three anniversaries of the grant date. The grant date per share fair value was \$17.09.
- (3) Mr. Wielansky elected to receive \$50,000 of his Lead Trustee Fee of \$100,000 in Restricted LTIP Units. These Restricted LTIP Units were issued at a 10% discount and vest over one year.
- (4) Mr. Denien elected to receive the cash component of his Annual Retainer of \$75,000 and Chairperson Fee of \$25,000 in Restricted LTIP Units. These Restricted LTIP Units were issued at a 10% discount and vest over one year.
- (5) Mr. Spitz elected to receive the cash component of his Annual Retainer of \$75,000 and Chairperson fee of \$15,000 in Restricted Share Units. These Restricted Share Units were issued at a 10% discount and vest over one year.

- (6) Ms. Thurber elected to receive the cash component of her Annual Retainer of \$75,000 and Chairperson fee of \$15,000 in Restricted Share Units. These Restricted Share Units were issued at a 10% discount and vest over one year.
- (7) Reflects cumulative dividends on unvested Restricted Share Units which vested in May 2024 and dividends paid on vested and unvested LTIP Units.

As of December 31, 2024, each independent Trustee had the following outstanding options and Restricted Share Unit or Restricted LTIP Unit awards:

# OUTSTANDING TRUSTEE EQUITY AWARDS AT FISCAL YEAR-END

Awards:  Number Market Market or of Shares Value of Number of Number of Number of Or Units Shares or Unearned of Unearned		_		Option			Stock Awards						
Number of Securities   Number of Securities					Incentive Plan					Incentive	Incentive Plan		
Wielansky       5/5/2022       —       1,579 (3)       38,149         5/4/2023       —       —       5,005 (4)       120,921         5/2/2024       —       —       3,256 (5)       78,665         5/2/2024       —       —       5,862 (6)       141,626         Total       —       —       15,702       379,361       —         Mark       Denien       10/11/2022       —       —       1,441 (3)       34,815         5/2/2024       —       —       5,005 (4)       120,921         5/2/2024       —       —       6,513 (5)       157,354         5/2/2024       —       —       6,513 (5)       157,354         5/2/2024       —       —       18,821       454,716       —         Kenneth A.       McIntyre       5/5/2022       —       —       1,579 (3)       38,149         5/2/2024       —       —       —       1,579 (3)       38,149         William T.         Spitz       5/5/2022       —       —       1,579 (3)       38,149         5/4/2023       —       —       1,579 (3)       38,149         William T.       Spitz	Trustee	Grant Date	Securities Underlying Unexercised Options (#)	Securities Underlying Unexercised Options (#)	Securities Underlying Unexercised Unearned	Exercise	Expiration	of Shares or Units of Stock That Have Not Vested (#)	Value of Shares or Units of Stock That Have Not Vested (\$)	Unearned Shares, Units or Other Rights That Have Not	Payout Value of Unearned Shares, Units or Other Rights That Have Not		
S/4/2023		5/5/2022	_	_				1.579 (3)	38,149				
5/2/2024       —       —       3,256 (5)       78,665         5/2/2024       —       —       5,862 (6)       141,626         Total       —       —       15,702       379,361       —         Mark Denien       10/11/2022       —       —       1,441 (3)       34,815         5/4/2023       —       —       5,005 (4)       120,921         5/2/2024       —       —       6,513 (5)       157,354         5/2/2024       —       —       18,821       454,716       —         Kenneth A. McIntyre       5/5/2022       —       —       1,579 (3)       38,149         5/4/2023       —       —       5,862 (6)       141,626         Total       —       —       1,579 (3)       38,149         William T. Spitz       5/5/2022       —       —       1,579 (3)       38,149         5/4/2023       —       —       1,579 (3)       38,149         5/2/2024       —       —       5,862 (5)       141,626         5/2/2024       —       —       5,862 (6)       141,626         5/2/2024       —       —       5,862 (6)       141,626	,		_	_									
5/2/2024         —         5,862 (6)         141,626           Total         —         —         15,702         379,361         —           Mark Denien         10/11/2022         —         —         1,441 (3)         34,815           5/4/2023         —         —         5,005 (4)         120,921           5/2/2024         —         —         6,513 (5)         157,354           5/2/2024         —         —         18,821         454,716         —           Kenneth A. McIntyre         5/5/2022         —         —         1,579 (3)         38,149           5/4/2023         —         —         5,862 (6)         141,626           Total         —         —         1,579 (3)         38,149           William T. Spitz         5/5/2022         —         1,579 (3)         38,149           5/4/2023         —         —         1,579 (3)         38,149           5/4/2023         —         —         1,579 (3)         38,149           5/2/2024         —         —         1,579 (3)         38,149           5/2/2024         —         —         1,579 (3)         38,149           5/2/2024         —         —			_	_									
Mark Denien         10/11/2022         —         1,441 (3)         34,815           5/4/2023         —         5,005 (4)         120,921           5/2/2024         —         6,513 (5)         157,354           5/2/2024         —         6,513 (5)         157,354           5/2/2024         —         18,821         454,716         —           Kenneth A. McIntyre         5/5/2022         —         1,579 (3)         38,149           5/4/2023         —         —         5,862 (6)         141,626           Total         —         —         12,446         300,696           William T. Spitz         5/5/2022         —         —         1,579 (3)         38,149           5/4/2023         —         —         1,579 (3)         38,149           5/2/2024         —         —         1,579 (3)         38,149           5/2/2024         —         —         5,005 (4)         120,921           5/2/2024         —         —         5,862 (5)         141,626           5/2/2024         —         —         5,862 (6)         141,626           5/2/2024         —         —         5,862 (6)         141,626		5/2/2024	_	_					141,626				
Denien       10/11/2022       —       —       1,441 (3)       34,815         5/4/2023       —       —       5,005 (4)       120,921         5/2/2024       —       —       6,513 (5)       157,354         5/2/2024       —       —       5,862 (6)       141,626         —       —       —       18,821       454,716       —       —         Kenneth A. McIntyre       5/5/2022       —       —       1,579 (3)       38,149         5/4/2023       —       —       5,862 (6)       141,626         Total       —       —       1,579 (3)       38,149         William T. Spitz       5/5/2022       —       —       1,579 (3)       38,149         5/4/2023       —       —       1,579 (3)       38,149         5/2/2024       —       —       5,005 (4)       120,921         5/2/2024       —       —       5,862 (5)       141,626         5/2/2024       —       —       5,862 (6)       141,626         5/2/2024       —       —       5,862 (6)       141,626	Total		_						379,361	_	_		
Denien       10/11/2022       —       —       1,441 (3)       34,815         5/4/2023       —       —       5,005 (4)       120,921         5/2/2024       —       —       6,513 (5)       157,354         5/2/2024       —       —       5,862 (6)       141,626         —       —       —       18,821       454,716       —       —         Kenneth A. McIntyre       5/5/2022       —       —       1,579 (3)       38,149         5/4/2023       —       —       5,005 (4)       120,921         5/2/2024       —       —       1,579 (3)       38,149         William T.       Spitz       5/5/2022       —       —       1,579 (3)       38,149         5/4/2023       —       —       1,579 (3)       38,149         5/2/2024       —       —       5,005 (4)       120,921         5/2/2024       —       —       5,862 (5)       141,626         5/2/2024       —       —       5,862 (6)       141,626         5/2/2024       —       —       5,862 (6)       141,626		=											
5/2/2024       —       —       6,513 (5)       157,354         5/2/2024       —       —       5,862 (6)       141,626         Learneth A. McIntyre       5/5/2022       —       —       1,579 (3)       38,149         5/4/2023       —       —       5,005 (4)       120,921         5/2/2024       —       —       5,862 (6)       141,626         Total       —       —       1,579 (3)       38,149         William T. Spitz       5/5/2022       —       —       1,579 (3)       38,149         5/4/2023       —       —       5,005 (4)       120,921         5/2/2024       —       —       5,862 (5)       141,626         5/2/2024       —       —       5,862 (6)       141,626		10/11/2022	_	_				1,441 (3)	34,815				
5/2/2024     5,862 (6)     141,626       -     -     18,821     454,716     -       Kenneth A. McIntyre     5/5/2022     -     -     1,579 (3)     38,149       5/4/2023     -     -     5,005 (4)     120,921       5/2/2024     -     -     5,862 (6)     141,626       Total     -     -     12,446     300,696       William T. Spitz     5/5/2022     -     -     1,579 (3)     38,149       5/4/2023     -     -     5,005 (4)     120,921       5/2/2024     -     -     5,862 (5)     141,626       5/2/2024     -     -     5,862 (6)     141,626		5/4/2023	_	_				5,005 (4)	120,921				
Control   Cont		5/2/2024	_	_				6,513 (5)	157,354				
Kenneth A. McIntyre 5/5/2022 — — 1,579 (3) 38,149 5/4/2023 — — 5,862 (6) 141,626  Total — — 1,579 (3) 38,149  William T. Spitz 5/5/2022 — — 1,579 (3) 38,149 5/4/2023 — — 1,579 (3) 38,149  5/4/2023 — — 5,005 (4) 120,921  5/2/2024 — — 5,862 (5) 141,626  5/2/2024 — — 5,862 (6) 141,626		5/2/2024						5,862 (6)	141,626				
McIntyre       5/5/2022       —       —       1,579 (3)       38,149         5/4/2023       —       —       —       5,005 (4)       120,921         5/2/2024       —       —       —       5,862 (6)       141,626         Total       —       —       —       12,446       300,696         William T.         Spitz       5/5/2022       —       —       1,579 (3)       38,149         5/4/2023       —       —       5,005 (4)       120,921         5/2/2024       —       —       5,862 (5)       141,626         5/2/2024       —       —       5,862 (6)       141,626			<u> </u>					18,821	454,716		_		
McIntyre       5/5/2022       —       —       1,579 (3)       38,149         5/4/2023       —       —       5,005 (4)       120,921         5/2/2024       —       —       —       5,862 (6)       141,626         Total       —       —       —       12,446       300,696         William T.         Spitz       5/5/2022       —       —       1,579 (3)       38,149         5/4/2023       —       —       5,005 (4)       120,921         5/2/2024       —       —       5,862 (5)       141,626         5/2/2024       —       —       5,862 (6)       141,626													
5/2/2024     —     —     —     5,862 (6)     141,626       Total     —     —     —     12,446     300,696       William T. Spitz     5/5/2022     —     —     1,579 (3)     38,149       5/4/2023     —     —     5,005 (4)     120,921       5/2/2024     —     —     5,862 (5)     141,626       5/2/2024     —     —     5,862 (6)     141,626			_	_				1,579 (3)	38,149				
Total — — — 12,446 300,696  William T. Spitz 5/5/2022 — — 1,579 (3) 38,149  5/4/2023 — — 5,005 (4) 120,921  5/2/2024 — — 5,862 (5) 141,626  5/2/2024 — — 5,862 (6) 141,626		5/4/2023	_	_				5,005 (4)	120,921				
William T. Spitz 5/5/2022 — — 1,579 (3) 38,149 5/4/2023 — — 5,005 (4) 120,921 5/2/2024 — — 5,862 (5) 141,626 5/2/2024 — — 5,862 (6) 141,626		5/2/2024						5,862 (6)	141,626				
Spitz     5/5/2022     —     —     1,579 (3)     38,149       5/4/2023     —     —     5,005 (4)     120,921       5/2/2024     —     —     5,862 (5)     141,626       5/2/2024     —     —     5,862 (6)     141,626	Total	=						12,446	300,696				
Spitz     5/5/2022     —     —     1,579 (3)     38,149       5/4/2023     —     —     5,005 (4)     120,921       5/2/2024     —     —     5,862 (5)     141,626       5/2/2024     —     —     5,862 (6)     141,626													
5/2/2024       —       —       5,862 (5)       141,626         5/2/2024       —       —       5,862 (6)       141,626		5/5/2022	_	_				1,579 (3)	38,149				
5/2/2024		5/4/2023	_	_					120,921				
		5/2/2024	_	_				5,862 (5)	141,626				
Total — — — 18,308 442,322 — —		5/2/2024	_					5,862 (6)	141,626				
	Total	=						18,308	442,322				

Lynn Thurber	5/5/2022	_	_	1,5	79 (3)	38,149		
	5/4/2023	_	_	5,0	05 (4)	120,921		
	5/2/2024	_	_	5,8	62 (5)	141,626		
	5/2/2024		_	5,8	62 (6)	141,626		
Total		_	_	18,3	08	442,322	_	
	•							
Hope Woodhouse	1/10/2023	_	_	8	11 (3)	19,594		
	5/4/2023	_	_		05 (4)	120,921		
	5/2/2024	_	_	5,8	62 (6)	141,626		
Total	_		_	11,6	78	282,141	_	_
	· •				<del></del>			
C. David Zoba	5/5/2022	_	_	1,5	79 (3)	38,149		
	5/4/2023	_	_	5,0	05 (4)	120,921		
	5/2/2024	_	_	5,8	62 (6)	141,626		
Total	_	_	_	12,4	46	300,696	_	_

#### Notes:

- (1) Market value computed by multiplying the closing market price of the Company's Common Shares of \$24.16 as of December 31, 2024 by the number of Shares or Units that have not vested.
- (2) Represents time-based awards only.
- (3) Restricted Share Units and Restricted LTIP Units vest over three years with the last vesting on May 9, 2025.
- (4) Restricted Share Units and Restricted LTIP Units vest over three years with the last vesting on May 9, 2026.
- (5) Restricted Share Units and Restricted LTIP Units vest on May 9, 2025.
- (6) Restricted Share Units and Restricted LTIP Units vest over three years with the last vesting on May 9, 2027.

# Pay versus Performance Disclosure

As required by the SEC, the following table is intended to illustrate compensation "actually paid" to our NEOs for each of the fiscal years ended December 31, 2020, 2021, 2022, 2023 and 2024, in each case, as compared to (i) our cumulative TSR performance, (ii) our peer group TSR performance, (iii) net income, and (iv) FFO per diluted Share and Common OP Unit ("FFO"), the Company's selected measure. Differences in our Summary Compensation Table amounts and compensation actually paid reflect changes in the fair value of equity awards, both outstanding and vested in each year, which take into account the future performance of the Company and relative performance indices based on Monte Carlo simulations for any market-based awards and a discount for lack of marketability or illiquidity due to post-vesting restrictions.

			Average Summary	Average			Net	
	Summary		Compensation	Compensation		Peer Group	(Loss)	FFO per
	Compensation Total Table for	Compensation actually paid to	Table Total for non-CEO	Actually paid to non-CEO	Total Shareholder	Total Shareholder	Income (in	diluted Share and Common
Year	CEO (1)	CEO (1)	NEOs (1)	NEO (1)	Return (2)	Return (3)	000's)	OP Unit (4)
2024	\$ 6,235,702	\$ 16,740,271	\$ 1,404,701	\$ 3,194,504	\$111.88	\$136.97	\$ 8,139	\$ 1.12
2023	\$ 6,123,062	\$ 9,293,324	\$ 1,656,747	\$ 2,334,259	\$75.85	\$117.03	\$ (1,749)	\$ 1.28
2022	\$ 6,154,074	\$ (618,494)	\$ 1,847,188	\$ 334,616	\$61.04	\$104.46	\$ (65,251)	\$ 1.02
2021	\$ 5,645,279	\$ 7,874,922	\$ 1,775,072	\$ 2,280,743	\$88.66	\$119.43	\$ 26,030	\$ 1.26
2020	\$ 5,250,726	\$ (1,637,075)	\$ 1,488,423	\$ 100,749	\$56.01	\$72.36	\$ 65,718	\$ 1.24

<sup>(1)</sup> Reflects compensation actually paid to our PEO and the average compensation actually paid to our remaining NEOs for each relevant fiscal year, as determined under SEC rules (and described below), which includes the individuals indicated in the table below for each fiscal year:

Year	PEO	Non-PEO NEOs
2024	Kenneth F. Bernstein	John Gottfried, Joseph Napolitano, Jason Blacksberg and Reggie Livingston
2023	Kenneth F. Bernstein	John Gottfried, Joseph Napolitano and Jason Blacksberg
2022	Kenneth F. Bernstein	John Gottfried, Joseph Napolitano and Jason Blacksberg
2021	Kenneth F. Bernstein	Christopher Conlon (Former EVP and COO), John Gottfried, Joseph Napolitano and Jason Blacksberg
2020	Kenneth F. Bernstein	Christopher Conlon (Former EVP and COO), John Gottfried, Joseph Napolitano and Jason Blacksberg

Compensation actually paid to our NEOs represents the "Total" compensation reported in the Summary Compensation Table for the applicable fiscal year, as adjusted as follows:

Adjustments to Determine Compensation "Actually Paid" for PEO	2024	2023	2022	2021	2020
Deduction for Amounts Reported under the "Stock Awards" and "Option Awards" Columns in the Summary Compensation Table for Applicable FY	\$ (5,375,064)	\$ (5,262,874)	\$ (5,294,636)	\$ (4,936,291)	\$ (4,496,888)
Increase based on ASC 718 Fair Value of Awards Granted during Applicable FY that Remain Unvested as of Applicable FY End, determined as of Applicable FY End	8,757,766	6,636,024	2,878,642	6,018,862	2,274,935
Increase/deduction for Awards Granted during Prior FY that were Outstanding and Unvested as of Applicable FY End, determined based on change in ASC 718 Fair Value from Prior FY End to Applicable FY End	7,140,165	1,761,434	(3,973,114)	1,583,604	(4,583,049)
Increase/deduction for Awards Granted during Prior FY that Vested During Applicable FY, determined based on change in ASC 718 Fair Value from Prior FY End to Vesting Date	(18,297)	35,677	68,722	74,897	(37,799)
Deduction of ASC 718 Fair Value of Awards Granted during Prior FY that were Forfeited during Applicable FY, determined as of Prior FY End	0	0	(452,182)	(511,429)	0
Total Adjustments	\$ 10,504,570	\$ 3,170,261	\$ (6,772,568)	\$ 2,229,643	\$ (6,842,801)

Adjustments to Determine Compensation "Actually Paid" for Non-PEOs (Average)					
	2024	2023	2022	2021	2020
Deduction for Amounts Reported under the "Stock Awards" and "Option Awards" Columns in the Summary Compensation Table for Applicable FY					
	\$ (941,563)	\$ (1,194,228)	\$ (1,402,758)	\$ (1,331,090)	\$ (998,558)
Increase based on ASC 718 Fair Value of Awards Granted during Applicable FY that Remain Unvested as of Applicable FY End, determined as of Applicable FY End					
Elid	1,535,609	1,481,286	804,115	1,572,975	503,162
Increase/deduction for Awards Granted during Prior FY that were Outstanding and Unvested as of Applicable FY End, determined based on change in ASC 718 Fair Value from Prior FY End to Applicable FY End					
	1,196,522	378,311	(844,055)	343,662	(888,897)
Increase/deduction for Awards Granted during Prior FY that Vested During Applicable FY, determined based on change in ASC 718 Fair Value from Prior FY End to Vesting Date					
, and the second	(765)	12,143	18,236	16,135	(3,381)
Deduction of ASC 718 Fair Value of Awards Granted during Prior FY that were Forfeited during Applicable FY, determined as of Prior FY End					
	0	0	(88,110)	(96,011)	0
Total Adjustments	\$ 1,789,803	\$ 677,512	\$ (1,512,572)	\$ 505,671	(1,387,674)

- Deductions for Amounts Reported under the "Stock Awards" and "Option Awards" columns in the Summary Compensation Table for each applicable FY is inclusive of Elective LTIP Units under the Company's Bonus Exchange Program
- For performance-based LTIP Units, fair value reflects the achievement based on actual performance of the Company and indices through each fiscal year end as well as future (b) performance of the Company and indices calculated through Monte Carlo simulation analyses by an independent 3rd party, multiplied by an illiquidity discount due to their postvesting restrictions and a discount for book-up risk, where applicable.
- For the time-based LTIP units, fair value reflects stock price at the end of each fiscal year multiplied by an illiquidity discount due to their post-vesting restrictions and a discount for book-up risk, where applicable.

The valuation assumptions used to calculate the fair values were updated as of each measurement date and will differ from those disclosed as of the grant date. The methodology used to develop the valuation assumptions as of each applicable measurement date is consistent with those disclosed at the time of grant.

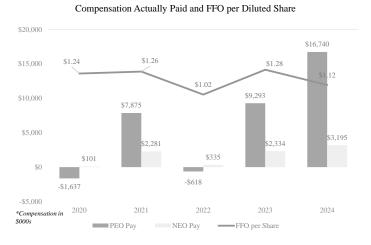
- Based on a fixed investment of \$100 on December 31, 2019 in the Company's stock assuming reinvestment of dividends on the ex-dividend date. (2)
- Based on a fixed investment of \$100 on December 31, 2019 in the Nareit Equity Shopping Centers Index, assuming reinvestment of dividends on the ex-dividend date. (3)
- FFO per diluted Share and Common OP Unit is a non-GAAP measure. Refer to page 50 of the Company's Form 10-K as filed with the SEC for the fiscal year ended December 31, 2024 for a reconciliation of net income to FFO per Share.

#### Tabular List of Important Financial Measures

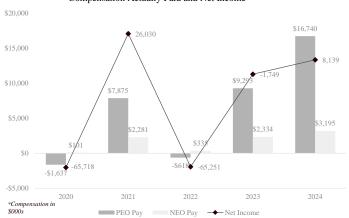
The following table reflects the financial measures that we have determined represent the most important financial measures used to link compensation actually paid to performance for 2024:

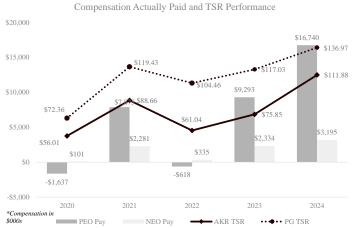
Most Import Financial Measures for 2024						
FFO per diluted Share and Common OP Unit						
Core Leasing Activity						
Leverage – Net Debt/EBITDA						
Transaction Activity						
Relative TSR vs. Nareit Equity Shopping Center Index						
Relative TSR vs. Nareit Equity Retail Index						

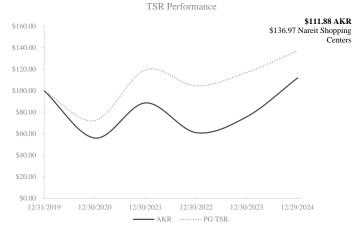
#### Relationship between Compensation Actually Paid and Financial Measures



# Compensation Actually Paid and Net Income







# ACADIA REALTY TRUST COMPENSATION COMMITTEE REPORT (1)

# **Executive Summary**

The Compensation Committee has reviewed and discussed the Compensation Discussion and Analysis with management, and based on this review and discussion, has recommended to the Board of Trustees that the Compensation Discussion and Analysis be included in the annual report on Form 10-K for Acadia Realty Trust, a Maryland real estate investment trust (the "Company"), and the Company's Proxy Statement. The members of the Compensation Committee for the 2024 fiscal year were Messrs. Spitz and Denien, and Ms. Woodhouse.

# **Compensation Committee**

William T. Spitz, Chairperson Mark Denien Hope Woodhouse

#### Note:

(1) Notwithstanding anything to the contrary set forth in any of the Company's previous or future filings under the Securities Act of 1933, as amended (the "Securities Act"), or the Exchange Act, that might incorporate by reference this Proxy Statement or future filings made by the Company under those statutes, the Compensation Committee Report is not deemed filed with the SEC and shall not be deemed incorporated by reference into any of those prior filings or into any future filings made by the Company under those statutes.

# AUDIT COMMITTEE INFORMATION

# **Independent Registered Public Accounting Firm Compensation**

# Audit Fees

The aggregate fees billed for professional services rendered by Deloitte & Touche LLP for the audit of the Company's consolidated financial statements as included in the Company's Form 10-K, for rendering an opinion on the Company's internal control over financial reporting and for reviews of the consolidated financial statements as included in the Company's Forms 10-Q, were \$997,900 and \$903,000 for the years ended December 31, 2024 and 2023, respectively.

Fees billed for professional services rendered by Deloitte and Touche LLP for equity transactions were \$195,000 and \$0 for the years ended December 31, 2024 and 2023, respectively.

#### Audit Related Fees

The aggregate fees billed by the Deloitte & Touche LLP for the years ended December 31, 2024 and 2023 for professional services rendered that are related to the performance of the audits or reviews of the Company's consolidated financial statements which are not reported above under "Audit Fees" were \$283,500 and \$283,500, respectively. This generally includes fees for stand-alone audits of subsidiaries.

#### Tax Fees

Fees billed for professional services rendered by Deloitte & Touche LLP for tax preparation and compliance were \$452,073 and \$0 for the years ended December 31, 2024 and 2023, respectively.

#### All Other Fees

There were no other fees billed for products or services provided by Deloitte & Touche LLP other than the services listed in "Audit Fees," "Audit Related Fees" and "Tax Fees," above, for the years ended December 31, 2024 and 2023.

Policy on Pre-Approval of Independent Auditor Services

The Audit Committee is responsible for approving the engagement of Deloitte & Touche LLP to perform audit and non-audit services on behalf of the Company or any of its subsidiaries before Deloitte & Touche LLP provides those services. The Audit Committee has pre-approved services other than the audit of the Company's year-end financial statements as follows: (i) audit services in connection with financial statements of acquired properties prepared in accordance with Section 3-14 of Regulation S-X at a cost not to exceed \$100,000 per quarter; (ii) non-audit services in connection with equity issuances at a cost not to exceed \$100,000 per quarter; and (iii) other non-audit services in an amount not to exceed \$100,000 per annum. Non-audit services in excess of these limits require the approval of the Audit Committee. All fees for audit and non-audit services were approved by the Audit Committee pursuant to its charter or pursuant to the pre-approval policy discussed above.

# REPORT OF THE AUDIT COMMITTEE (1)

The Audit Committee presently consists of the following members of the Board of Trustees of Acadia Realty Trust, a Maryland real estate investment trust (the "Company"): Ms. Thurber, Mr. Denien, Mr. McIntyre, and Mr. Spitz, all of whom meet the independence requirements for audit committee members under the listing standards of the NYSE.

The Audit Committee has reviewed and discussed the audited financial statements of the Company for the year ended December 31, 2024 with the Company's management. The Audit Committee has discussed with Deloitte & Touche LLP, the Company's independent auditors, the matters required to be discussed by Public Company Accounting Oversight Board Auditing Standard No. 16 (Communication with Audit Committees).

The Audit Committee has received the written disclosures and the letter from Deloitte & Touche LLP required by applicable requirements of the Public Company Accounting Oversight Board regarding the independent accountant's communications with the Audit Committee concerning independence and has discussed with Deloitte & Touche LLP, its independence.

Based on the Audit Committee's review and discussions noted above, the Audit Committee recommended to the Board of Trustees that the Company's audited financial statements be included in the Company's Annual Report on Form 10-K for the fiscal year ended December 31, 2024 for filing with the SEC.

#### **Audit Committee**

Mark Denien, Chairperson Lynn C. Thurber Kenneth A. McIntyre William T. Spitz

# Note:

(1) Notwithstanding anything to the contrary set forth in any of the Company's previous or future filings under the Securities Act or the Exchange Act that might incorporate by reference this Proxy Statement or future filings made by the Company under those statutes, the Audit Committee Report is not deemed filed with the SEC and shall not be deemed incorporated by reference into any of those prior filings or into any future filings made by the Company under those statutes. The Board of Trustees has previously adopted an Audit Committee Charter that may be found on the Company's website at www.acadiarealty.com. Please note that the information on, or available through, the Company's website is not incorporated by reference in this Proxy Statement.

# SECURITY OWNERSHIP OF CERTAIN BENEFICIAL OWNERS AND MANAGEMENT

The Company's authorized capital consists of 200,000,000 Common Shares. As of March 11, 2025, the Company had 119,772,926 Common Shares outstanding, which shares were held by 224 record holders. In addition, as of March 11, 2025, Acadia Realty Limited Partnership had 5,193,785 outstanding common OP Units, which are generally entitled to be exchanged on a one-for-one basis for Common Shares, and 66,707 preferred OP Units.

The Company is not aware of any person or any group within the meaning of Section 13(d)(3) of the Exchange Act that is the beneficial owner of more than 5% of any class of the Company's voting securities other than as set forth in the table below. The Company does not know of any arrangements at present, the operation of which may, at a subsequent date, result in a change in control of the Company.

The following table sets forth, as of March 11, 2025, certain information concerning the holdings of each person known to the Company to be a beneficial owner of more than 5% of the Common Shares at March 11, 2025, all Common Shares beneficially owned by each Trustee, each nominee for Trustee, each Named Executive Officer named in the Summary Compensation Table appearing elsewhere herein and by all Trustees and executive officers as a group. Each of the persons named below has sole voting power and sole investment power with respect to the shares set forth opposite his, her or its name, except as otherwise noted.

N----- Cl. ----- Cl. -----

Beneficial Owners	Number of Common Shares Beneficially Owned		Percent of Class
Deficition Owners	Beneficiany Owned	_	Tercent of Class
5% Beneficial Owners			
BlackRock, Inc. (1)	19,173,855		16.01
Cohen & Steers, Inc. (2)	18,490,308		15.44
The Vanguard Group, Inc. (3)	18,097,268		15.11
FMR LLC (4)	9,578,771		8.00
T. Rowe Price Associates, Inc. (5)	8,828,875		7.37
Trustees and Executive Officers (6)			
Kenneth F. Bernstein	2,547,290	(7)	2.13
John Gottfried	184,071	(8)	*
Joseph Napolitano	61,192	(9)	*
Jason Blacksberg	156,237	(10)	*
Reginald Livingston	34,530	(11)	*
Mark. A Denien	15,234	(12)	*
Kenneth A. McIntyre	11,776	(13)	*
William T. Spitz	83,127	(14)	*
Lynn C. Thurber	70,514	(15)	*
Lee S. Wielansky	114,166	(16)	*
Hope B. Woodhouse	4,125	(17)	*
C. David Zoba	64,922	(18)	*
All Executive Officers and Trustees as a			
Group			
(12 persons)	3,347,184	(19)	2.79

# Notes:

<sup>\*</sup> Represents less than 1%.

(1) Other than the information relating to its percentage of ownership of the Company's Common Shares, the beneficial ownership information with respect to BlackRock, Inc. is based solely on a Schedule 13G/A BlackRock, Inc. filed with the SEC on November 8, 2024 (the "BlackRock 13G/A").

The principal business office address of BlackRock, Inc. is 50 Hudson Yards, New York, NY 10001. According to the BlackRock, Inc. 13G/A, the reporting entities ownership of the Company's Common Shares is as follows:

Number of shares beneficially owned by each reporting person with:

	Sole Voting Power	Shared Voting Power	Sole Dispositive Power	Shared Dispositive Power
Blackrock, Inc.	18,683,456	_	19,173,855	_

(2) Other than the information relating to its percentage of ownership of the Company's Common Shares, the beneficial ownership information with respect to Cohen & Steers, Inc. ("Cohen & Steers") is based solely on a Schedule 13G/A Cohen & Steers filed with the SEC on February 13, 2025 ("Cohen & Steers 13G/A").

The principal business office address of Cohen & Steers is 1166 Avenue of the Americas, 30<sup>th</sup> Floor, New York, NY 10036. According to the Cohen & Steers 13G/A, Cohen & Steers ownership of the Company's Common Shares is as follows:

Number of shares beneficially owned by each reporting person with:

	Sole Voting Power	Shared Voting Power	Sole Dispositive Power	Shared Dispositive Power
Cohen & Steers, Inc.	13,860,744		18,490,308	

(3) Other than the information relating to its percentage of ownership of the Company's Common Shares, the beneficial ownership information with respect to The Vanguard Group, Inc. ("The Vanguard Group") is based solely on the Schedule 13G/A The Vanguard Group filed with the SEC on January 31, 2025 (the "Vanguard 13G/A").

The principal business office address of The Vanguard Group is 100 Vanguard Blvd. Malvern, PA 19355. According to the Vanguard 13G/A, The Vanguard Group's ownership of the Company's Common Shares is as follows:

Number of shares beneficially owned by each reporting person with:

	Sole Voting Power	Shared Voting Power	Sole Dispositive Power	Shared Dispositive Power
The Vanguard Group	_	156,186	17,809,804	287,464

(4) Other than the information relating to its percentage of ownership of the Company's Common Shares, the beneficial ownership information with respect to FMR LLC ("FMR") is based solely on a Schedule 13G FMR filed with the SEC on November 12, 2024 ("FMR 13G").

The principal business office address of FMR is 245 Summer Street, Boston, MA 02210. According to the FMR 13G, FMR ownership of the Company's Common Shares is as follows:

Number of shares beneficially owned by each reporting person with:

	Sole Voting Power	Shared Voting Power	Sole Dispositive Power	Shared Dispositive Power
FMR LLC	_	_	9,578,771	_

(5) Other than the information relating to its percentage of ownership of the Company's Common Shares, the beneficial ownership

information with respect to T. Rowe Price Associates, Inc. ("Price Associates") is based solely on a Schedule 13G/A Price Associates filed with the SEC on February 14, 2025 ("Price Associates 13G/A").

The principal business office address of Price Associates is 100 E. Pratt Street, Baltimore, MD 21202. According to the Price Associates 13G/A, Price Associates ownership of the Company's Common Shares is as follows:

Number of shares beneficially owned by each reporting person with:

	Sole Voting Power	Shared Voting Power	Sole Dispositive Power	Shared Dispositive Power
T. Rowe Price Associates, Inc.	8,803,129	_	8.828.875	_

- (6) The principal business office address of each such person is c/o Acadia Realty Trust, 411 Theodore Fremd Avenue, Suite 300, Rye, NY 10580.
- (7) The Common Shares beneficially owned by Mr. Bernstein in his individual capacity consist of (i) 143,639 OP Units which are immediately exchangeable into a like number of Common Shares and 2,037,059 LTIP Units and (ii) 366,592 Common Shares. The amount reflected does not include 662,932 Restricted LTIP Units, none of which will vest in the next 60 days.
- (8) Represents (i) 174,271 LTIP Units and (ii) 9,800 Common Shares. The amount reflected does not include 190,271 Restricted LTIP Units, none of which will vest in the next 60 days.
- (9) Represents (i) 61,074 LTIP Units and (ii) 118 Common Shares. The amount reflected does not include 122,920 Restricted LTIP Units, none of which will vest in the next 60 days.
- (10) Represents (i) 156,237 LTIP Units. The amount reflected does not include 146,177 Restricted LTIP Units, none of which will vest in the next 60 days.
- (11) Represents (i) 30,208 LTIP Units and (ii) 4,322 Common Shares. The amount reflected does not include 64,240 Restricted LTIP Units, none of which will vest in the next 60 days.
- (12) Represents (i) 15,234 LTIP Units. The amount reflected does not include 18,821 Restricted LTIP Units, 12,409 of which will vest in the next 60 days.
- (13) Represents (i) 1,242 Common Shares and (ii) 10,534 LTIP Units. The amount reflected does not include 12,446 Restricted LTIP Units, 6,036 of which will vest in the next 60 days.
- (14) Represents 83,127 Common Shares. The amount reflected does not include 18,308 Restricted Share Units, 11,898 of which will vest in the next 60 days.
- (15) Represents 70,514 Common Shares. The amount reflected does not include 18,308 Restricted Share Units, 11,898 of which will vest in the next 60 days.
- (16) Represents 70,611 Common Shares and (ii) 43,555 LTIP Units. The amount reflected does not include 15,703 Restricted LTIP Units, 9,292 of which will vest in the next 60 days.
- (17) Represents 4,125 Common Shares. The amount reflected does not include 5,816 Restricted Share Units, 3,314 of which will vest in the next 60 days or 5,862 Restricted LTIP Units, 1,954 of which will vest in the next 60 days.
- (18) Represents 4,890 Common Shares and 60,032 LTIP Units. The amount reflected does not include 12,446 Restricted LTIP Units, 6,036 of which will vest in the next 60 days.
- (19) See Notes (7) through (18).

# CERTAIN RELATIONSHIPS AND RELATED TRANSACTIONS

Although the Company does not believe it is a conflict of interest or a related party transaction, the Company notes that it earned property management, construction development, legal and leasing fees from its investments in unconsolidated partnerships totaling \$2,565,935 for the year ended December 31, 2024.

Review and Approval of Related Person Transactions.

The Audit Committee reviews and approves all related party transactions. Related parties include any (i) person who is or was (since the beginning of the last fiscal year for which the Company has filed an Annual Report on Form 10-K and proxy statement, even if they do not presently serve in that role) an executive officer, director or nominee for election as a director, (ii) greater than 5% beneficial owner of the Company's common shares, or (c) immediate family member of any of the foregoing. A related party transaction means any transaction required to be disclosed by the Company pursuant to Item 404 of Regulation S-K (or any successor provision) promulgated by the SEC. The Company's legal and accounting staff is primarily responsible for the development and implementation of processes and controls to obtain information from the Trustees and Named Executive Officers with respect to related person transactions and for then determining, based on the facts and circumstances, whether the Company or a related person has a direct or indirect material interest in the transaction. The Company does not have any written standards for approving related party transactions. However, the Audit Committee only approves a related party transaction if it believes the transaction is in the best interest of the Company and its shareholders.

#### ANNUAL REPORT TO SHAREHOLDERS

A copy of the Company's Annual Report to Shareholders is being provided to each shareholder of the Company along with this Proxy Statement. Upon written request of any record or beneficial owner of Common Shares of the Company whose proxy was solicited in connection with the Annual Meeting, the Company will furnish such owner, without charge, a copy of its Annual Report on Form 10-K for the year ended December 31, 2024. A request for a copy of such Annual Report on Form 10-K should be made in writing, addressed to Acadia Realty Trust, 411 Theodore Fremd, Suite 300, Rye, NY 10580, Attention: Corporate Secretary. Copies of the Annual Report to Shareholders and Annual Report on Form 10-K may be found on the Company's website at www.acadiarealty.com. Please note that the information on, or available through, the Company's website is not incorporated by reference in this Proxy Statement.

# **OTHER MATTERS**

As of the date of this Proxy Statement, the Board of Trustees does not know of any matters to be presented at the Annual Meeting other than those specifically set forth in the Notice of Annual Meeting. If any other matters, however, are properly brought before the Annual Meeting or any postponement or adjournment thereof, proxies will be voted by the proxy holders in their discretion.

#### SUBMISSION OF SHAREHOLDER PROPOSALS

Pursuant to Rule 14a-8 under the Exchange Act, some shareholder proposals may be eligible for inclusion in the Company's 2026 proxy statement and form of proxy. In accordance with Rule 14a-8, these proposals must be received by the Company on or before November 24, 2025. All such proposals must be submitted in writing to the Corporate Secretary of the Company at the following address: Acadia Realty Trust, 411 Theodore Fremd Avenue, Suite 300, Rye, NY 10580, Attention: Corporate Secretary.

In addition, if you desire to bring business (including Trustee nominations) before the Company's 2026 Annual Meeting, other than proposals presented under Rule 14a-8, the Company's current Bylaws provide that you must provide written notice to the Corporate Secretary at the address noted in the preceding paragraph between October 25, 2025 and November 24, 2025; provided, however, if the date of the 2026 Annual Meeting is advanced or delayed by more than 30 days from May 8, 2026 (the anniversary of the date of the Annual Meeting), notice by a shareholder must be delivered not earlier than the 150th day prior to the 2026 Annual Meeting and not later than 5:00 p.m., Eastern Time, on the later of the 120th day prior to the 2026 Annual Meeting or the tenth day following the day on which public announcement of the date of 2025 Annual Meeting is first made. You are also advised to review the Company's current Bylaws, which contain additional requirements about advance notice of shareholder proposals and Trustee nominations.

In addition, to comply with the universal proxy rules, shareholders who intend to solicit proxies in support of trustee nominees other than our nominees for the 2026 Annual Meeting must also comply with the additional requirements of Rule 14a-19 under the Exchange Act, including providing a statement that such shareholder intends to solicit the holders of Common Shares representing at least 67% of the voting power of the Company's Common Shares entitled to vote on the election of trustees in support of trustee nominees other than

the Company's nominees, as required by Rule 14a-19(b) under the Exchange Act.

# DELIVERY OF DOCUMENTS TO SHAREHOLDERS SHARING AN ADDRESS

The Company has adopted a procedure called "householding," which has been approved by the SEC. Under this procedure, the Company is delivering only one copy of its Annual Report and Proxy Statement to multiple shareholders who share the same mailing address and have the same last name, unless the Company has received contrary instructions from an affected shareholder. This procedure reduces the Company's printing costs, mailing costs and fees. Shareholders who participate in householding will continue to receive separate proxy cards.

The Company will deliver promptly, upon written or oral request, a separate copy of the Annual Report and Proxy Statement to any shareholder at a shared address to which a single copy of the Annual Report or the Proxy Statement was delivered. A shareholder who wishes to receive a separate copy of the Proxy Statement and Annual Report, now or in the future, should submit a request in writing to Acadia Realty Trust, 411 Theodore Fremd Avenue, Suite 300, Rye, NY 10580, Attention: Corporate Secretary. You may also call (914) 288-8100 to request a copy of the Proxy Statement and Annual Report. You may also access the Company's Annual Report and Proxy statement at www.acadiarealty.com/proxy. Please note that the information on, or available through, the Company's website is not incorporated by reference in this Proxy Statement.

If you are a shareholder of record and would like to revoke your householding consent and receive multiple copies of the Annual Report or Proxy Statement in the future, or if you currently receive multiple copies of these documents and would like only to receive a single copy, please contact the Company at the address listed in the preceding paragraph.

A number of brokerage firms have instituted householding. If you hold your shares in "street name," please contact your bank, broker or other holder of record to request information about householding.

#### SPECIAL NOTE REGARDING FORWARD-LOOKING STATEMENTS

Certain disclosure in this Proxy Statement may contain forward-looking statements within the meaning of Section 27A of the Securities Act and Section 21E of the Exchange Act.. Forward-looking statements, which are based on certain assumptions and describe the Company's future plans, strategies and expectations are generally identifiable by the use of words, such as "may," "will," "should," "expect," "anticipate," "estimate," "believe," "intend" or "project," or the negative thereof, or other variations thereon or comparable terminology. Forward-looking statements involve known and unknown risks, uncertainties and other factors that could cause the Company's actual results and financial performance to be materially different from future results and financial performance expressed or implied by such forward-looking statements, including, but not limited to: (i) macroeconomic conditions, including due to geopolitical conditions and instability, which may lead to a disruption of or lack of access to the capital markets, disruptions and instability in the banking and financial services industries and rising inflation; (ii) the Company's success in implementing its business strategy and its ability to identify, underwrite, finance, consummate and integrate diversifying acquisitions and investments; (including the potential acquisitions discussed in this press release); (iii) changes in general economic conditions or economic conditions in the markets in which the Company may, from time to time, compete, and their effect on the Company's revenues, earnings and funding sources; (iv) increases in the Company's borrowing costs as a result of rising inflation, changes in interest rates and other factors; (v) the Company's ability to pay down, refinance, restructure or extend its indebtedness as it becomes due; (vi) the Company's investments in joint ventures and unconsolidated entities, including its lack of sole decision-making authority and its reliance on its joint venture partners' financial condition; (vii) the Company's ability to obtain the financial results expected from its development and redevelopment projects; (viii) the ability and willingness of the Company's tenants to renew their leases with the Company upon expiration, the Company's ability to re-lease its properties on the same or better terms in the event of nonrenewal or in the event the Company exercises its right to replace an existing tenant, and obligations the Company may incur in connection with the replacement of an existing tenant; (ix) the Company's potential liability for environmental matters; (x) damage to the Company's properties from catastrophic weather and other natural events, and the physical effects of climate change; (xi) the economic, political and social impact of, and uncertainty surrounding, any public health crisis, which adversely affected the Company and its tenants' business, financial condition, results of operations and liquidity; (xii) uninsured losses; (xiii) the Company's ability and willingness to maintain its qualification as a REIT in light of economic, market, legal, tax and other considerations; (xiv) information technology security breaches, including increased cybersecurity risks relating to the use of remote technology; (xv) the loss of key executives; and (xvi) the accuracy of the Company's methodologies and estimates regarding corporate responsibility metrics, goals and targets, tenant willingness and ability to collaborate towards reporting such metrics and meeting such goals and targets, and the impact of governmental regulation on our corporate responsibility efforts.

The factors described above are not exhaustive and additional factors could adversely affect the Company's future results and financial performance, including the risk factors discussed under the section captioned "Risk Factors" in the Company's most recent Annual Report on Form 10-K and other periodic or current reports the Company files with the SEC. Any forward-looking statements in this press release speak only as of the date hereof. The Company expressly disclaims any obligation or undertaking to release publicly any updates or revisions to any forward-looking statements to reflect any changes in the Company's expectations with regard thereto or changes in the events, conditions or circumstances on which such forward-looking statements are based.

By order of the Board of Trustees,

Jason Blacksberg, Secretary

ACADIA REALTY TRUST 411 THEODORE FREMD AVENUE SUITE 300

RYE, NY 10580

**VOTE BY MAIL** 

#### Annex A

#### Reconciliation of GAAP and non-GAAP Financial Metrics

#### USE OF NON-GAAP FINANCIAL MEASURES

Non-GAAP financial measures such as EBITDA are widely used financial measures in many industries, including the REIT industry, and are presented to assist investors and analysts in analyzing the performance of the Company. They are helpful as they exclude various items included in net income that are not indicative of operating performance, such as gains (or losses) from sales of property and depreciation and amortization and is used in computing various financial ratios as a measure of operational performance. The Company computes EBITDA as the sum of net income before extraordinary items plus interest expense, depreciation, income taxes and amortization, less any gains (losses including impairment charges) on the sale of income producing properties. The Company's method of calculating EBITDA may be different from methods used by other REITs and, accordingly, may not be comparable to such other REITs. EBITDA does not represent cash generated from operations as defined by GAAP and is not indicative of cash available to fund all cash needs, including distributions. It should not be considered as an alternative to net income for the purpose of evaluating the Company's performance or to cash flows as a measure of liquidity.

Reconciliation of Net Income Attributable to Acadia to Pro-Rata EBITDA (Dollars in thousands)

	Decen	nber 31, 2024
Net income attributable to Acadia	\$	21,650
Adjustments:		
Depreciation and amortization		107,813
Interest expense		51,767
Amortization of finance costs		5,483
Above/below market interest		(162)
Gain on disposition of properties		(1,086)
Unrealized holding gains on investment in Albertsons and other		4,616
Realized gain		14,188
Provision for income taxes		188
Impairment Charges		750
Noncontrolling interest of Operating Partnership		1,067
Pro-Rata EBITDA	\$	206,274

For the year ended

Reconciliation of Consolidated Debt to Net Core Debt

	As of	As of December 31, 2024		
Consolidated Debt	\$	1,537,266		
Consolidated Cash		(39,704)		
Consolidated Net Debt		1,497,562		
Noncontrolling interest share of cash		18,889		
Share of cash in unconsolidated investments		(13,051)		
Noncontrolling interest share of consolidated debt		(571,719)		
Share of debt in unconsolidated investments		201,989		
Consolidated unamortized premium of debt		(212)		
Consolidated unamortized loan costs		10,893		
Pro-Rata Net Debt	\$	1,144,351		

Net Debt to EBITDA ratio: 5.5x

Mark, sign, and date your proxy card and return it in the postage-paid envelope the Company has provided or return it to Acadia Realty Trust, c/o Broadridge Financial Solutions, Inc., 51 Mercedes Way, Edgewood, NY 11717.

TO VOTE, MARK BLOCKS BELOW IN BLUE OR BLACK INK AS FOLLOWS:

KEEP THIS PORTION FOR YOUR RECORDS DETACH AND RETURN THIS PORTION ONLY

# THIS PROXY CARD IS VALID ONLY WHEN SIGNED AND DATED.

# ACADIA REALTY TRUST

THE BOARD OF TRUSTEES RECOMMENDS THAT YOU VOTE "FOR" ALL THE NOMINEES, AND "FOR" PROPOSALS 2

Vote On Trustees								
1. Election of Trustees		For	Against	Abstain				
Nominees:								
1a. Kenneth F. Bernstein								
1b. Mark A. Denien								
1c. Kenneth A. McIntyre								
1d. William T. Spitz								
1e. Lynn C. Thurber								
1f. Lee S. Wielansky								
1g. Hope B. Woodhouse								
1h. C. David Zoba								
	PPOINTMENT OF DELOITTE & TO IG FIRM FOR THE COMPANY FOR					For	Against	Abstain
3. THE APPROVAL, ON A NON-E OFFICERS AS DISCLOSED IN TH	BINDING ADVISORY BASIS, OF HE COMPANY'S 2025 PROXY STAT	THE COI TEMENT.	MPENSATION	OF NAMED E	EXECUTIVE			
4. TO TRANSACT SUCH OTHER B POSTPONEMENT OR ADJOURNE	BUSINESS AS MAY PROPERLY COMENT THEREOF.	OME BEF	FORE THE ANN	NUAL MEETIN	IG OR ANY			
For address changes and/or comments, please check this box and write them on back where indicated.	the							
Please sign exactly as name appears on t attorney, Trustee, or guardian, please gi partnership name by authorized person(s	ive full title as such. If a corporation, 1							
Signature [PLEASE SIGN WITHIN BOX]	Date		Signature (Joint	Owners)	Date			

# ACADIA REALTY TRUST PROXY FOR ANNUAL MEETING OF SHAREHOLDERS May 8, 2025

# This Proxy is Solicited on Behalf of the Board of Trustees

The undersigned shareholder(s) of Acadia Realty Trust, a Maryland real estate investment trust (the "Company"), hereby appoint(s) Kenneth F. Bernstein and Jason Blacksberg, Esq., and each of them, as proxies for the undersigned, each with full power of substitution, to attend the 2025 Annual Meeting of Shareholders of the Company to be held via live webcast at www.virtualshareholdermeeting.com/AKR25 at 1:00 p.m. EDT, on May 8, 2025, and any postponement or adjournment thereof, to cast on behalf of the undersigned all votes that the undersigned is entitled to cast at such meeting and otherwise to represent the undersigned at the meeting with all powers possessed by the undersigned if personally present at the meeting. The undersigned hereby acknowledge(s) receipt of the Notice of Annual Meeting of Shareholders and the accompanying Proxy Statement, the terms of each of which are incorporated herein by reference, and revoke(s) any proxy heretofore given with respect to such meeting or any postponement or adjournment thereof.

This proxy will be voted as specified by the undersigned. If no choice is specified, the proxy will be voted according to the Board of Trustees recommendations indicated on the reverse side, and according to the discretion of the proxy holders for any other matters that may properly come before the meeting or any postponement or adjournment thereof.

Important Notice Regarding the Availability of Proxy Materials for the Annual Meeting of Shareholders to Be Held on May 8, 2025: This Proxy Statement and the Company's 2024 Annual Report to Shareholders are available at www.acadiarealty.com/proxy

Address Changes and/or Comments:	
	-

(If you noted any comments above, please mark corresponding box on the reverse side.)

(Continued and to be signed on reverse side.)